<u> PENSOFT</u>,



The Rhabdodontidae (Dinosauria, Ornithischia), an enigmatic dinosaur group endemic to the Late Cretaceous European Archipelago

Felix J. Augustin¹, Attila Ősi^{2,3}, Zoltán Csiki-Sava⁴

1 Department of Geosciences, University of Tübingen, Hölderlinstraße 12, 72074 Tübingen, Germany

3 Hungarian Natural History Museum, Baross u. 13, Budapest 1088, Hungary

4 Faculty of Geology and Geophysics, University of Bucharest, 1 Nicolae Bălcescu Avenue, 010041 Bucharest, Romania

https://zoobank.org/3168FE10-A551-4F73-8D99-0FE627D642C0

Corresponding author: Felix J. Augustin (felix.augustin@uni-tuebingen.de)

Academic editor: Florian Witzmann + Received 3 July 2023 + Accepted 11 August 2023 + Published 28 August 2023

Abstract

The Rhabdodontidae was one of the most important dinosaur groups inhabiting the Late Cretaceous European Archipelago. Currently, the clade comprises nine species within six genera, which have been found in southern France, northern Spain, eastern Austria, western Hungary and western Romania, ranging from the Santonian to the late Maastrichtian. Phylogenetic analyses consistently place the Rhabdodontidae at the very base of the iguanodontian radiation, whereas the in-group relationships of rhabdodontids are relatively poorly understood; nevertheless, the clade seems to have had a rather complicated biogeographical history. Generally, rhabdodontids were small- to medium-sized, probably habitually bipedal herbivores, characterised by a rather stocky build and a comparatively large, triangular skull. Several lines of evidence suggest that they were presumably gregarious animals, as well as selective browsers that fed on fibrous plants and occupied different ecological niches than sympatric herbivorous dinosaur clades. Moreover, the sympatry of at least two rhabdodontid taxa was rather common and can be explained, at least in some instances, by niche partitioning. While rhabdodontids disappeared prior to the K/Pg extinction event in Western Europe, they survived close to the end of the Cretaceous in Eastern Europe, where they were amongst the last non-avian dinosaurs still present before the end of the Cretaceous. In this paper, we provide an overview of the rhabdodontid taxonomic history, diversity, phylogenetic relationships and palaeobiogeographic history, as well as palaeoecology and extinction. In addition, we also highlight still open questions on each of these topics and suggest potential future research directions.

Key Words

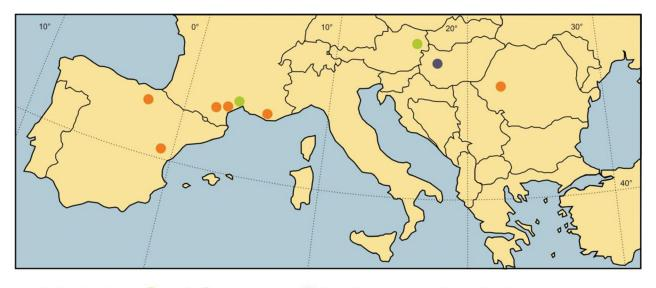
Iguanodontia, Late Cretaceous European Archipelago, palaeobiogeography, palaeoecology, Rhabdodontidae, taxonomy

Introduction

Amongst the various dinosaur groups that inhabited the Late Cretaceous European Archipelago, the Rhabdodontidae is one of the most important, as these animals seem to have been exceptionally abundant and also relatively diverse, representing the most common medium-sized herbivores of Europe during the largest part of the later Late Cretaceous (Weishampel et al. 2004; Csiki-Sava et al. 2015). Currently, the Rhabdodontidae comprises nine species within six genera, which have been found in southern France, northern Spain, eastern Austria, western Hungary and western Romania (Fig. 1) and which range in age from the Santonian to the late Maastrichtian (Matheron 1869; Bunzel 1871; Seeley 1881; Nopcsa 1902; Buffetaut and Le Loeuff 1991; Weishampel et al. 2003; Ősi et al. 2012; Godefroit et al. 2017; Párraga and Prieto-Márquez 2019; Augustin et al. 2022). The group looks back on a rather complicated taxonomic history that spans more than 150 years (see

Copyright Felix J. Augustin et al. This is an open access article distributed under the terms of the Creative Commons Attribution License (CC BY 4.0), which permits unrestricted use, distribution, and reproduction in any medium, provided the original author and source are credited.

² Department of Palaeontology, Institute of Geography and Earth Sciences, ELTE Eötvös Loránd University, Pázmány Péter Sétány 1/C, Budapest 1117, Hungary



Santonian early Campanian early Campanian Action

Figure 1. Distribution of the localities yielding remains of the Rhabdodontidae in Europe.

below), starting with the description of the eponymous *Rhabdodon* from southern France (Matheron 1869). In general, rhabdodontids were small- to medium-sized, probably habitually bipedal herbivores, characterised by a rather stocky build, with strong hind limbs, short forelimbs, a long tail and a comparatively large, triangular skull that tapers anteriorly and ends in a pointy snout (Weishampel et al. 1991, 2003; Garcia et al. 1999; Pincemaille-Quillevere 2002; Chanthasit 2010; Ősi et al. 2012).

Interestingly, unquestionable remains of rhabdodontids are currently only known from Upper Cretaceous (i.e. Santonian and younger) strata of Europe and, accordingly, the clade appears to have been endemic to the Late Cretaceous European Archipelago (Weishampel et al. 2003; Ősi et al. 2012; Godefroit et al. 2017; Párraga and Prieto-Márquez 2019; Augustin et al. 2022). A potential Early Cretaceous rhabdodontid from northern Spain, the unnamed 'Vegagete ornithopod', has been described recently and referred to the clade (Dieudonné et al. 2016, 2020; Yang et al. 2020), but according to a subsequent assessment, it might be a close relative of the Rhabdodontidae instead (Dieudonné et al. 2021). Within Ornithopoda, the Rhabdodontidae has consistently been found to be a basal clade of iguanodontians (see below), which, combined with their fossil record being limited to the Late Cretaceous, indicates a particularly long ghost lineage. Mapping their distribution and phylogenetic relationships offers intriguing insights into the complicated biogeographical history of these animals, but also that of the Late Cretaceous European Archipelago palaeofaunas overall (see below). Furthermore, several studies have focused on certain aspects of the palaeoecology of rhabdodontids, including their peculiar masticatory apparatus, potential niche partitioning, as well as their posture and locomotion (e.g. Weishampel et al. 2003; Bojar et al. 2010; Godefroit et al. 2017; Augustin et al. 2022; Ősi et al. 2022; Dieudonné et al. 2023).

In the past decades, a wealth of new rhabdodontid material has been discovered throughout Europe (e.g. Chanthasit 2010; Ősi et al. 2012; Godefroit et al. 2017) Párraga and Prieto-Márquez 2019; Augustin et al. 2022), which, combined with the renewed interest in this peculiar dinosaur group, has led to a dramatic increase of our knowledge on the Rhabdodontidae in recent years. This is well exemplified by the fact that three of the six genera currently recognised were named in the last decade (see below). Nevertheless, numerous new and, so far, undescribed specimens remain to be studied and several rhabdodontids still await taxonomic revision, likely leading to an even better understanding of rhabdodontids in the near future. The aims of this paper are to summarise the current state of the knowledge concerning their taxonomic history and diversity, phylogenetic relationships and palaeobiogeographic history, as well as their palaeoecology and extinction. Moreover, we highlight open questions on each of these topics and suggest potential future directions. Therefore, this overview is intended as a baseline for future research on rhabdodontids.

Institutional abbreviations

LPB (FGGUB), Laboratory of Paleontology, Faculty of Geology and Geophysics, University of Bucharest, Bucharest, Romania; MTM, Hungarian Natural History Museum, Budapest, Hungary; MCD, Museu de la Conca Dellà, Isona, Spain; MDE, Musée des Dinosaures, Espéraza, France; MHN, Muséum d'Histoire Naturelle d'Aix-en-Provence, Aix-en-Provence, France; MMS/ VBN, Musée du Moulin seigneurial, Velaux-La Bastide Neuve, France; MPLM, Palais Longchamp Museum, Marseille, France; NHMUK, Natural History Museum, London, UK; PIUW: Paläontologisches Institut der Universität Wien, Vienna, Austria; UBB, Babeş-Bolyai University, Cluj-Napoca, Romania.

The taxonomic history and diversity of the Rhabdodontidae

For the taxonomic history of the Rhabdodontidae presented here, only unquestionable members of the family were considered; other putative rhabdodontids that were, however, subsequently mostly placed outside of the Rhabdodontidae (within the more inclusive clade Rhabdodontomorpha), are discussed in the following section (see also there the formal definitions of the two clades, Rhabdodontidae and Rhabdodontomorpha).

The first rhabdodontid that was scientifically described and which later served as the basis for the name of the family is Rhabdodon priscum (later amended to R. priscus by Brinkmann (1986), see below) from the uppermost Cretaceous (Campanian-middle Maastrichtian) of southern France (Matheron 1869). The material upon which Matheron (1869) erected Rhabdodon priscum included a fragmentary left dentary (Fig. 2A) and some postcranial elements. The fragmentary left dentary (MPLM 30) was later selected as the lectotype of Rhabdodon priscus (Brinkmann 1988), but has since deteriorated (Pincemaille-Quillevere 2002). The material was originally discovered in the 1840s at the construction site of a railway tunnel at la Nerthe in Bouches-du-Rhône, southern France (Taquet 2001). A few years after the discovery, Philippe Matheron, a geologist tasked with supervising the drilling work of the tunnelling project, preliminarily described the first vertebrate remains from La Nerthe, including a tooth that was reminiscent of Iguanodon (Matheron 1846; Taquet 2001). More than two decades later, he based a new genus and species of dinosaur, Rhabdodon priscum, on the material from la Nerthe (Matheron 1869).

Additional material of Rhabdodon priscum was described by Matheron (1892) and, much later, by Lapparent (1947). As a consequence of the intensified research on the Late Cretaceous vertebrates from southern France since the later part of the 20th century, numerous specimens have been uncovered and referred to Rhabdodon (e.g. Garcia et al. 1999; Pincemaille-Quillevere 2002; Allain and Suberbiola 2003; Pincemaille-Quillevere et al. 2006; Chanthasit 2010). The most important of the more recently collected specimens from southern France is a partial associated skeleton missing the cranium, forelimbs and several caudal vertebrae (MHN AIX PV 199) from the lower Maastrichtian of Vitrolles (Bouches-du-Rhône, southern France), which is one of the most complete rhabdodontid individuals known thus far (Garcia et al. 1999; Pincemaille-Quillevere 2002). In addition to the occurrences from southern France, Rhabdodon has also been reported from the Upper Cretaceous of north-eastern Spain (e.g. Pereda-Suberbiola and Sanz 1999; Ortega et al. 2006, 2015; Pereda-Suberbiola et al. 2015).

However, the referral of all of this material to just one species or even genus is currently debated and usually at least a second species, *R. septimanicus* from southern

France, is recognised (Buffetaut and Le Loeuff 1991; Chanthasit 2010). This second species was erected based on an isolated and incomplete right dentary of a juvenile individual (MDE D-30; Fig. 2B) from the upper Campanian-lower Maastrichtian "Grès à Reptiles Formation" of Montouliers (Hérault), southern France (Buffetaut and Le Loeuff 1991). Although they noted a high degree of variability in the Rhabdodon material from southern France, Allain and Pereda-Suberbiola (2003) regarded all this material as pertaining to just one species, characterised by a high degree of intraspecific variation and/or sexual dimorphism and, thus, considered R. septimanicus as a junior synonym of R. priscus. Later, Chanthasit (2010) described additional cranial and postcranial material from the upper Campanian-lower Maastrichtian of Hérault (southern France) referred to R. septimanicus, concluding that it, indeed, represents a valid species. In this context, it is worth noting that Ősi et al. (2012), in their analysis of histological thin sections of Rhabdodon long bones from southern France, have documented extreme differences in body size occurring within a single ontogenetic stage (i.e. adult individuals) indicating the presence of at least two, but possibly even more, different taxa.

The geologically oldest material ascribed to the genus Rhabdodon comes from the lower Campanian of the Villeveyrac Basin (Hérault, southern France) and comprises four teeth, dorsal and caudal vertebrae, a humerus and a partial femur (Buffetaut et al. 1996). The authors assigned the teeth to the genus Rhabdodon, while the vertebrae were referred to as cf. Rhabdodon priscus (Buffetaut et al. 1996). Conversely, the youngest occurrence of the genus comes from the upper Maastrichtian of Vitrolles-la-Plaine (Bouches-du-Rhône, southern France) and includes several isolated teeth (Valentin et al. 2012). Remarkably, the material from Vitrolles-la-Plaine also represents the youngest rhabdodontid occurrence from south-western Europe in general (see below); nevertheless, it should be noted that the vertebrate remains from this site might have been reworked (as indicated by weathering and abrasion of the fossils) and, thus, could ultimately turn out be older than currently thought (Valentin et al. 2012; Vila et al. 2016).

Soon after the description of *Rhabdodon* by Matheron (1869), a closely related taxon from the Upper Cretaceous (lower Campanian) of eastern Austria (Muthmannsdorf) was reported by Bunzel (1871), as *Iguanodon suessi*, for which Seeley (1881) later coined the new genus name *Mochlodon* (as *M. suessi*). The specimens referred to *Mochlodon suessi* were found in the 'coal-bearing series' of Muthmannsdorf, which was mined until the end of the 19th century and which is assignable to the lower Campanian Grünbach Formation of the Gosau Group (Bunzel 1871; Seeley 1881; Summesberger et al. 2007; Csiki-Sava et al. 2015). The first vertebrate fossil collected from Muthmannsdorf was an isolated tooth found by Ferdinand Stoliczka in 1859 during an excursion led by Professor Eduard Suess, which resembled




Figure 2. Type specimens of the nine rhabdodontid species described so far. **A.** The original drawing of the lectotype of *Rhabdodon priscus*, MPLM 30, a partial left dentary. The specimen has since deteriorated (Pincemaille-Quillevere 2002). Modified after Matheron (1869). **B.** Holotype of *Rhabdodon septimanicus*, MDE D-30, an incomplete right dentary. Photo kindly provided by Eric Buffetaut. **C.** Lectotype of *Mochlodon suessi*, PIUW 2349/2, a right dentary. **D.** Holotype of *Mochlodon vorosi*, MTM V 2010.105.1, a left dentary. **E.** Holotype of *Zalmoxes robustus*, NHMUK R.3392, a right dentary. Photo kindly provided by János Magyar. **F.** Holotype right dentary of *Zalmoxes shqiperorum*, NHMUK R.4900. Note that the holotype of *Z. shqiperorum* also comprises several postcranial elements that presumably belong to the same individual as the dentary. Photo kindly provided by János Magyar. **G.** Holotype of *Matheronodon provincialis*, MMS/VBN-02-102, a right maxilla. Modified after Godefroit et al. (2017). **H.** Holotype of *Pareisactus evrostos*, MCD 5371, a left scapula. Modified after Párraga and Prieto-Márquez (2019). **I.** Holotype of *Transylvanosaurus platycephalus*, LPB (FGGUB) R.2070, a partial skull comprising the articulated basicranium and both frontals. Scale bars: 1 cm.

the teeth of Iguanodon (Bunzel 1871). Following this discovery, more vertebrate material was collected by the mining manager Pawlowitsch and eventually described by the physician and amateur palaeontologist Emanuel Bunzel (1871), who erected the new species Iguanodon suessi. After further material had been collected, Harry Govier Seeley was invited to Vienna in 1879 to study the additional specimens, which resulted in a revision of the vertebrate material from Muthmannsdorf and the erecting of the new genus Mochlodon (Seeley 1881). Originally, Seeley (1881) also erected the taxa Ornithomerus gracilis, Rhadinosaurus alcemus and Oligosaurus adelus based on various fragmentary appendicular elements; subsequently, however, all three taxa have been considered to be synonymous with M. suessi (Norman 2004; Sachs and Hornung 2006). As the mining activity has stopped at Muthmannsdorf in the late 19th century, no further fossil vertebrate material has been collected at this site (Csiki-Sava et al. 2015).

The material assigned to Mochlodon suessi comprises a right dentary (Fig. 2C), a partial parietal, two teeth and fragmentary postcranial elements (Bunzel 1871; Seeley 1881), of which the dentary (PIUW 2349/2) was selected as the lectotype of the taxon by Sachs and Hornung (2006). Subsequently, Mochlodon was synonymised with Rhabdodon by Nopcsa (1915), a view that was upheld for decades (e.g. Abel 1919; Romer 1933, 1956; Huene 1956; Müller 1968; Steel 1969; Brinkmann 1988; Norman and Weishampel 1990). Much later, Sachs and Hornung (2006) considered Mochlodon to be a nomen dubium and referred the Austrian material to the genus Zalmoxes that was named shortly before (see below). However, more recent work showed that Mochlodon, indeed, likely represents a valid genus that is distinct from Rhabdodon and Zalmoxes (Ösi et al. 2012). Moreover, a second species of Mochlodon, M. vorosi, was also recently described by Ősi et al. (2012) from the Upper Cretaceous (Santonian) of Hungary based on a left dentary (holotype, MTM V 2010.105.1; Fig. 2D), as well as a referred left postorbital, two right quadrates, additional dentaries, isolated teeth and postcranial elements. The presence of rhabdodontids in the Upper Cretaceous of Hungary was originally reported a few years earlier based on three isolated teeth referred to an indeterminate rhabdodontid (Ösi 2004).

It is noteworthy that the name *Rhabdodon* was abandoned in favour of *Mochlodon* for several years during the 1980s (Bartholomai and Molnar 1981; Weishampel and Weishampel 1983; Milner and Norman 1984; Norman 1984, 1985; Weishampel 1984; Sereno 1986), when it was recognised that the genus name *Rhabdodon* was pre-occupied by a colubrid snake (Fleischmann 1831). As a consequence, a case was submitted to the ICZN in 1985 (No. 2536) by Brinkmann (1986) to conserve the name for the dinosaur. In the same submission, Brinkmann (1986) also suggested to change the species name from *R. priscum* to *R. priscus*. A decision by the ICZN on this case was reached in 1987 (opinion 1483), when it was decided unanimously to conserve the genus name for the dinosaur and change the species name to *R. priscus*, as proposed by Brinkmann (1986) two years before (International Commission on Zoological Nomenclature 1988). Therefore, *Rhabdodon* is the valid genus name of the taxon described and named by Matheron (1869).

The first mentions of basal ornithopods from Transylvania (western Romania) were made by Nopcsa (1897, 1899a, b) in three short notes on the geology of the region around Sânpetru ('Szentpéterfalva') in the Hateg Basin, referring the material to 'mochlodons', as well as to 'camptosaurs' (the latter being known mainly from the Upper Jurassic of the United States). Subsequently, Nopcsa (1900), in his monograph on the hadrosauroid dinosaur Telmatosaurus (originally named 'Limnosaurus'), commented on three lower jaws that were found together with the type material of Telmatosaurus at his most prolific site, his 'Nest 1' (Quarry 1) from the Sibişel Valley near Sânpetru and which he referred to basal ornithopods. Two of these jaws were assigned to two new species, Camptosaurus inkeyi and Mochlodon robustum (Fig. 2E), whereas the third was referred to Mochlodon suessi. Despite erecting two new species and reporting the presence of a third one, Nopcsa (1900) did not figure the dentaries in this monograph and only very briefly described the element he assigned to Camptosaurus inkeyi in a footnote. The first thorough study of rhabdodontid material from the Hateg Basin was published by Nopcsa (1902). In this monograph, he described a few cranial elements (three dentaries, an articular, two quadrates, three squamosals and several isolated teeth belonging to four individuals) referred to Mochlodon and synonymised Mochlodon robustum with Mochlodon suessi.

Two years later, Nopcsa published a second monograph on the cranial anatomy of Mochlodon reporting new elements (frontal, premaxilla, maxilla, nasal, predentary and tentatively referred braincases) from Sânpetru (Nopcsa 1904). In this publication, Nopcsa also re-identified the type dentary of Camptosaurus inkevi as a maxilla and considered this taxon to be a junior synonym of Mochlodon (Nopcsa 1904: p. 245-246). The initial draft for this publication also included a new genus and species, Onychosaurus hungaricus, which was based on a right premaxillary (NHMUK R.3411) and a predentary (NHMUK R.3410), but the manuscript was subsequently retracted by Nopcsa himself (Nopcsa 1903) and Onychosaurus was referred to Mochlodon as Individual G (Nopcsa 1904: p. 231). Subsequently, Nopcsa (1905) regarded Mochlodon robustum again a valid species and listed both M. robustum and M. suessi as occurring at Sânpetru (Nopcsa 1905: p. 170). After first-hand examination of the Rhabdodon material from southern France described by Matheron (1869), Nopcsa (1915) synonymised M. robustum and M. suessi with Rhabdodon priscum and regarded the two former Mochlodon species from Transylvania as sexual variants of a single species (Nopcsa 1915: p. 4-7). Several years later, Nopcsa published his third monograph on the rhabdodontids from the Hateg Basin, this time describing the vertebral column (Nopcsa 1925) and mentioning, for the first time, the inventory numbers of his Transylvanian specimens housed in the London collection (NHMUK), to which Nopcsa previously sold his collection. In this third monograph, Nopcsa noted once again the presence of two morphotypes within his '*Rhabdodon*' sample that he interpreted as most likely representing male and female individuals of the same species (Nopcsa 1925), a view later reiterated in an article on sexual dimorphism in ornithopod dinosaurs (Nopcsa 1929), his last work dealing with the ornithopod dinosaurs from the Hateg Basin.

Following the work of Nopcsa, the rhabdodontids and, in fact, the entire latest Cretaceous vertebrate fauna from the Hateg Basin slid into oblivion for several decades. Renewed interest began to form again in the 1970s and 1980s, with systematic excavations taking place at several of Nopcsa's classical sites, as well as at new localities (for an overview of this restart, see Grigorescu 2010). As a consequence, an extensive review of the geology, taphonomy and palaeontology of the Hateg Basin was given by Grigorescu (1983), incorporating both old and newly acquired data. Additionally, Weishampel et al. (1991) provided an updated overview of the dinosaur fauna from the Hateg Basin with a discussion treatment of Rhabdodon priscus mainly based on the original Nopcsa specimens, but also reporting newly discovered material. A few years later, Jianu (1994) described a new dentary specimen from Sânpetru and assigned it to Rhabdodon priscus. Eventually, an extensive revision of the rhabdodontid material from the Hateg Basin, both old and new, was published by Weishampel et al. (2003), in which the authors noted several important differences between Rhabdodon from southern France and the material from Romania. Consequently, the new genus Zalmoxes was erected for the rhabdodontid material from Romania, containing two species, the type species Z. robustus and Z. shqiperorum. The former represents a resurrection of Nopcsa's Mochlodon robustum (amended to robustus), whereas the latter is a new species based primarily on a partial skeleton excavated by Nopcsa (NHMUK R.4900; Fig. 2F). These authors also designated the holotype of Z. robustus, represented by the right dentary (NHMUK R.3392; Fig. 2E), upon which Nopcsa (1900) originally based M. robustum and which he figured and described a few years later (Nopcsa 1902). In the same publication, Weishampel et al. (2003) also formally established the family Rhabdodontidae, at that time including the genera Rhabdodon, Mochlodon and Zalmoxes.

It is important to note, nonetheless, that the holotype of Zalmoxes shqiperorum does not come from the southwestern Transylvanian Basin as stated by Weishampel et al. (2003), but from the Haţeg Basin. The locality of the type specimen of Z. shqiperorum, individual NHMUK R.4900, was originally given as "Unnamed formation ('Bozeş strata'; upper Maastrichtian-Paleocene); Vurpăr, near Vinţu de Jos, Alba County, Romania" (Weishampel et al. 2003: p. 95) and this information was later repeated by several other authors (e.g. Brusatte et al. 2013). However, when first mentioning this individual, Nopcsa (1925: p. 286) clearly wrote that NHMUK R.4900 (his individual I) comes from Sânpetru ('Szentpéterfalva') in the south-central part of the Hateg Basin. Accordingly, we amend here some of the basic information concerning Zalmoxes shqiperorum as stated by Weishampel et al. (2003: p. 95), respectively the position and identity of the type locality and horizon for this taxon; instead of Vurpăr, in the Transylvanian Basin, the corrected type locality is represented by the 'Sibişel Valley, south of Sânpetru, Hateg Basin, Hunedoara County, Romania', whereas the type horizon can now be specified as the 'Sînpetru Formation (Maastrichtian)'. Incidentally, since the only currently diagnostic rhabdodontid individual found at Vurpăr according to Nopcsa (1905) and identified later as Individual H (Nopcsa 1925; but indicated as originating from Vintu de Jos in this monograph), respectively specimen NHMUK R.3813, was referred to Z. robustus by Weishampel et al. (2003), the presence of a second species of Zalmoxes at this locality remains unsupported by currently available information. Although the occurrence of relatively abundant rhabdodontid remains had been reported subsequently from Vurpăr (e.g. Codrea et al. 2010; Vremir 2010; Vremir et al. 2015), these were not described in detail and were only generically referred to Zalmoxes (Codrea et al. 2010; Vremir et al. 2015). As such, the presence of Zalmoxes shqiperorum at Vurpăr, as well as the sympatry of Z. robustus and Z. shqiperorum in this locality (as proposed by, for example, Godefroit et al. 2009; Vremir et al. 2015) remains questionable for the time being.

In the years following the revision of the Transylvanian rhabdodontids by Weishampel et al. (2003), additional material referred to Zalmoxes was described from various parts of the Hateg Basin, the Transylvanian Basin and the Ruscă Montană Basin, in Romania (Codrea and Godefroit 2008; Codrea et al. 2010, 2012; Brusatte et al. 2013, 2017; Dumbravă et al. 2013; Vremir et al. 2014, 2017; Botfalvai et al. 2017). Amongst these newly discovered specimens, a partial skull and skeleton referred to Z. shqiperorum from Nălaț-Vad (UBB NVZ1) is particularly noteworthy, as it represents one of the most complete Zalmoxes individuals known so far (Godefroit et al. 2009); recently, however, the referral of the entirety of this material to just one individual (or even taxon) was questioned (Brusatte et al. 2017; Augustin et al. 2023). Although the large majority of the material assigned to Zalmoxes comes from Maastrichtian strata (Csiki-Sava et al. 2016), one site from the south-western Transylvanian Basin (Petrești-Arini) yielded remains referred to Zalmoxes sp. from the uppermost Campanian (Vremir et al. 2014, 2015), representing the oldest rhabdodontid material from western Romania reported so far.

Besides *Rhabdodon*, *Mochlodon* and *Zalmoxes*, three more rhabdodontid genera were recently named and described, all of which are monospecific. The first of these is *Matheronodon provincialis*, which was based on a single, well preserved right maxilla (MMS/

VBN-02-102; Fig. 2G) from the Upper Cretaceous (Upper Campanian) of the Aix-en-Provence Basin in southern France (Godefroit et al. 2017). The second, Pareisactus evrostos, is represented by a nearly complete left scapula (MCD 5371; Fig. 2H) that was discovered in the Upper Cretaceous (lower Maastrichtian) Conques Member of the Tremp Formation in north-eastern Spain (Párraga and Prieto-Márquez 2019). To date, no further material has been assigned to either Matheronodon or to Pareisactus and, thus, both taxa are only known from their respective holotypes. Finally, Augustin et al. (2022) described the new genus and species Transylvanosaurus platycephalus based on a partial skull from the Hateg Basin. The holotype and only known specimen of this taxon, LPB (FGGUB) R.2070, comes from the 'middle' Maastrichtian of the 'Pui Beds' (Csiki-Sava et al. 2016) and comprises the articulated basicranium together with the associated left and right frontals (Fig. 2I). The description of this new Romanian rhabdodontid has important consequences. As pointed out by Brusatte et al. (2017) and Augustin et al. (2022), in the past, rhabdodontid remains from the uppermost Cretaceous of Transylvania have been indiscriminately referred to the genus Zalmoxes, often without positive supportive evidence, on the account that it was the sole taxon represented in the local faunas. However, with the recent description of Transylvanosaurus, this practice has to be re-considered as the taxonomic diversity of rhabdodontids seems to have been actually higher than previously thought (at least in the Hateg Basin, but potentially also in the Transylvanian and Rusca Montană basins). For an overview of the different rhabdodontids, as well as their temporal and stratigraphical distribution, see Table 1.

The phylogenetic relationships of the Rhabdodontidae and palaeobiogeographic implications

From the very beginning onwards, a close relationship between rhabdodontids and iguanodontian ornithopods was recognised. In fact, already Matheron (1869), in his initial description of Rhabdodon, noted the similarity of this form to Iguanodon, as did Bunzel (1871) by assigning the rhabdodontid from Muthmannsdorf, Austria, to Iguanodon, as the new species I. suessi (later placed in its own genus Mochlodon, see above, previous section). Nopcsa (1901) was the first to assign the rhabdodontids known at that time to a higher taxon, placing Rhabdodon and Mochlodon (the latter also including the rhabdodontid material from the Hateg Basin, later to be named Zalmoxes) within the Hypsilophodontidae. This group was, in turn, considered to be part of the family Kalodontidae, a newly erected, paraphyletic grouping of non-hadrosaurid ornithopods (Nopcsa 1901). Later, Nopcsa (1902) confirmed this assignment in his first monograph on the rhabdodontid dinosaurs from the Hateg Basin, noting the close resemblance of this material to Hypsilophodon from the Lower Cretaceous of England. After examination of further cranial material (see above) in his second monograph on the rhabdodontids from the Hateg Basin, Nopcsa (1904) still regarded Mochlodon as a close relative of Hypsilophodon, although he noted that it also appears to be similar to Camptosaurus (see also Nopcsa 1903). His view, however, changed again several years later, when he regarded Rhabdodon (now including specimens referred previously to Mochlodon from both Austria and Romania)

Table 1. Overview of the different rhabdodontid taxa, as well as their geographical and stratigraphical distribution (for details and references, see text).

Taxon	Locality	Age
Rhabdodon Matheron, 1869		1
R. priscus Matheron, 1869	various lithostratigraphic units, southern France	Campanian-'middle'
		Maastrichtian
R. septimanicus Buffetaut & Le Loeuff, 1991	"Grès à Reptiles Formation", Hérault, southern France	Late Campanian-early
		Maastrichtian
Mochlodon Seeley, 1881		
M. suessi Bunzel, 1871 (=Iguanodon suessi Bunzel, 1871;	Grünbach Formation, Muthmannsdorf, eastern Austria	Early Campanian
Ornithomerus gracilis Seeley, 1881; Rhadinosaurus		
alcemus Seeley, 1881; Oligosaurus adelus Seeley, 1881)		
M. vorosi Ősi et al., 2012	Csehbánya Formation, Iharkút, western Hungary	Santonian
Zalmoxes Weishampel et al., 2003		
Z. robustus Nopcsa, 1900 (=Mochlodon robustum	Sânpetru Formation, Densuș-Ciula Formation, Hațeg Basin,	early-late
Nopcsa, 1900; Camptosaurus inkeyi Nopcsa, 1900;	western Romania	Maastrichtian
Onychosaurus hungaricus Nopesa, 1902)		
Z. shqiperorum Weishampel et al., 2003	Sânpetru Formation, Densuș-Ciula Formation, 'Râul Mare	early-late
	River section', Hateg Basin, Jibou Formation, northwestern	Maastrichtian
	Transylvanian Basin, western Romania	
Matheronodon Godefroit et al., 2017		
M. provincialis Godefroit et al., 2017	Unnamed formation, Aix-en-Provence Basin, southern France	Late Campanian
Pareisactus Párraga and Prieto-Márquez, 2019		
P. evrostos Párraga and Prieto-Márquez, 2019	Tremp Formation, Basturs Poble, north-eastern Spain	early Maastrichtian
Transylvanosaurus Augustin et al., 2022		
T. platycephalus Augustin et al., 2022	'Pui Beds', Hațeg Basin, western Romania	'middle' Maastrichtian

as a member of the more derived Camptosauridae (Nopcsa 1915), an opinion also expressed in his later works (Nopcsa 1923, 1934). During the next decades, most authors followed this classification and *Rhabdodon* was assigned to the Camptosauridae or, alternatively, to the Iguanodontidae, which, during that time, was often used as a somewhat more inclusive clade also containing taxa traditionally placed within Camptosauridae, such as *Camptosaurus* (Abel 1919; Romer 1933, 1945, 1956; Huene 1956; Müller 1968; Steel 1969).

In the early 1980s, however, this view was challenged by some workers who classified Mochlodon (at this time including Rhabdodon and the Romanian rhabdodontid material, see above) as a non-iguanodontid ornithopod (Bartholomai and Molnar 1981) or as a potential hypsilophodontid (Norman 1985) or, at least, questioned its iguanodontid affinities (Weishampel and Weishampel 1983). All of these taxonomic opinions convergently regarded Rhabdodon as a more basal ornithopod than previously thought. The advent of cladistics in ornithischian systematics during the mid-1980s (Norman 1984; Sereno 1984, 1986; Cooper 1985; Maryanska and Osmólska 1985) also had a profound impact on the classification of Mochlodon and Rhabdodon within the dinosaur family tree. In the framework of these first cladistic analyses, Mochlodon (including Rhabdodon) was regarded either as a dryosaurid (Milner and Norman 1984) or else as a basal member of the clade Iguanodontia (Sereno 1986). Meanwhile, based on its supposedly more basal phylogenetic position and its hypsilophodontid-like tooth morphology, Brinkmann (1988) classified Rhabdodon as a member of the Hypsilophodontidae. Norman (1990) rejected dryosaurid affinities of Rhabdodon and, instead, considered it to be a hypsilophodontian. In contrast, Norman and Weishampel (1990) followed Sereno (1986) and classified Rhabdodon as Iguanodontia incertae sedis. Similarly, Weishampel et al. (1998) and Pincemaille-Quillevere (2002) regarded Rhabdodon as a basal iguanodontian.

In their extensive revision of the rhabdodontid material from the Hateg Basin, Weishampel et al. (2003) finally erected the family Rhabdodontidae (at this time containing Rhabdodon, Zalmoxes and, provisionally, Mochlodon) and defined it as "a node-based taxon consisting of the most recent common ancestor of Zalmoxes robustus and Rhabdodon priscus and all the descendants of this common ancestor (Weishampel et al. 2003: p. 69). In their phylogenetic analysis, Weishampel et al. (2003) recovered it as the sister-clade to Iguanodontia. Since then, the Rhabdodontidae has been consistently placed at the base of the iguanodontian radiation (Butler et al. 2008; McDonald 2012; Ősi et al. 2012; Boyd 2015; Dieudonné et al. 2016, 2021; Verdú et al. 2018, 2020; Madzia et al. 2018; Bell et al. 2018, 2019; Yang et al. 2020; Poole 2022; Augustin et al. 2022). Such a basal phylogenetic position within Iguanodontia, combined with their fossil record being limited to the later Late Cretaceous (Santonian-Maastrichtian), indicates an exceptionally long ghost lineage for rhabdodontids. Soon after the Rhabdodontidae

fr.pensoft.net

was erected and first defined by Weishampel et al. (2003), Sereno (2005) proposed a new definition for this taxon as the most inclusive clade containing *Rhabdodon priscus*, but not *Parasaurolophus walkeri*.

Based on the results of their phylogenetic analysis (indicating a particularly close relationship of the Rhabdodontidae with Muttaburrasaurus), Dieudonné et al. (2016) later erected the more inclusive clade Rhabdodontomorpha and defined it as "a node-based taxon consisting of the most inclusive clade containing Rhabdodon priscus Matheron, 1869 and Muttaburrasaurus langdoni Bartholomai & Molnar, 1981" (Dieudonné et al. 2016: p. 5). Subsequently, Madzia et al. (2018) suggested another definition for Rhabdodontomorpha, i.e. as a branch-based taxon with Rhabdodon priscus and Muttaburrasaurus langdoni as internal specifiers and Iguanodon bernissartensis as an external specifier. This definition was in turn slightly amended by Madzia et al. (2020), who defined the clade as a branch-based taxon with Rhabdodon priscus as an internal specifier and Iguanodon bernissartensis as an external specifier. Recently, formal definitions of the two clades Rhabdodontidae and Rhabdodontomorpha in compliance with the International Code of Phylogenetic Nomenclature (ICPN or PhyloCode) have been provided by Madzia et al. (2021). According to these definitions, Rhabdodontidae is defined as the smallest (most exclusive) clade containing Rhabdodon priscus and Zalmoxes robustus, while Rhabdodontomorpha is defined as the largest (most inclusive) clade containing Rhabdodon priscus, but not Hypsilophodon foxii and Iguanodon bernissartensis (Madzia et al. 2021). Potential close relatives of the Rhabdodontidae, belonging to the more inclusive clade Rhabdodontomorpha, include the 'Vegagete ornithopod' from the Lower Cretaceous (Barremian-Aptian) of northern Spain (Dieudonné et al. 2016), Tenontosaurus from the Lower Cretaceous (Aptian-Albian) of the western United States (Poole 2022), Muttaburrasaurus from the Lower Cretaceous (Albian) of north-eastern Australia (Bartholomai and Molnar 1981), Fostoria from the lowermost Upper Cretaceous (lower Cenomanian) of eastern Australia (Bell et al. 2019) and Iani from the lowermost Upper Cretaceous (Cenomanian) of the western United States (Zanno et al. 2023), albeit it should be noted that alternative positions within Iguanodontia have also been suggested for four of these five taxa (i.e. the 'Vegagete ornithopod', Tenontosaurus, Muttaburrasaurus and Fostoria).

The 'Vegagete ornithopod' has been originally proposed to be the basal-most and earliest member of the Rhabdodontidae itself (Dieudonné et al. 2016), although under the definition of Weishampel et al. (2003; see also Madzia et al. 2021), it would fall outside Rhabdodontidae (as the sister-group to it). Subsequently, this taxon was recovered in a sister-group relationship with *Mochlodon suessi*, together forming the sister-group to *M. vorosi* (Yang et al. 2020); on its turn, this small clade was found to be in a polytomy with the other two well-established rhabdodontid genera known at that time (*Rhabdodon*, *Zalmoxes*), each of which was shown to be monophyletic. In an attempt to achieve better resolution within their tree, these authors decided to remove taxa identified as wildcards from a second run of their phylogenetic analysis, including here both Zalmoxes and Rhabdodon. Thus, whereas their resulting fully resolved agreement subtree did still return the same 'Vegagete ornithopod'-Mochlodon clade, ironically, whether this grouping belongs to Rhabdodontidae (or even to Rhabdodontomorpha) or not, cannot be ascertained any longer as the specifiers for these clades (regardless of the details of their definition) were not included in the analysis. Indeed, there is no way to delineate Rhabdodontidae or its parent clade Rhabdodontomorpha at all in the fully resolved agreement subtree of Yang et al. (2020). Finally, the Early Cretaceous Spanish taxon was also recovered as a member of the Rhabdodontidae, closely related to Rhabdodon (Herne et al. 2019); however, more recently, it was recovered as the closest outgroup of Rhabdodontidae within Rhabdodontomorpha (Dieudonné et al. 2021).

Although Tenontosaurus is usually recovered outside of Rhabdodontomorpha (e.g. Dieudonné et al. 2016, 2021; Madzia et al. 2018; Bell et al. 2018, 2019; Andrzejewski et al. 2019; Yang et al. 2020; Barta and Norell 2021; Augustin et al. 2022), it has recently also been placed within this clade (Poole 2022; Zanno et al. 2023). Muttaburrasaurus is often regarded as a basal rhabdodontomorph (Dieudonné et al. 2016, 2021; Madzia et al. 2018; Bell et al. 2018; Barta and Norell 2021; Augustin et al. 2022), but it has also been recovered in a polytomy with the rhabdodontids Rhabdodon and Zalmoxes (McDonald et al. 2010); alternatively, it has been identified either as a more basal (Bell et al. 2019) or a more derived (Boyd 2015; Herne et al. 2019) iguanodontian compared to rhabdodontids and their close kin. Fostoria, on the other hand, has been found to be either a basal rhabdodontomorph (Dieudonné et al. 2021; Augustin et al. 2022) or a more basal iguanodontian (Bell et al. 2019). Meanwhile, the very recently described Iani has been recovered as a rhabdodontomorph by the only phylogenetic analysis including this taxon (Zanno et al. 2023). Given that derived rhabdodontomorphs (i.e. rhabdodontids) are, so far, exclusively known from Europe, a European origin of the Rhabdodontidae seems likely.

In addition to the phylogenetic position of the Rhabdodontidae within Ornithopoda, the interrelationships of the different rhabdodontids have been thoroughly scrutinised as well (Fig. 3). In most previous phylogenetic analyses, Rhabdodon spp. from southern France and north-eastern Spain has been recovered as the sister-taxon to a clade comprising Mochlodon spp. from Austria and Hungary and Zalmoxes spp. from Romania (Ösi et al. 2012; Madzia et al. 2018; Verdú et al. 2018, 2020; Barta and Norell 2021; Dieudonné et al. 2021). Notably, only a single phylogenetic analysis has found a closer relationship between Rhabdodon and Zalmoxes instead (Dieudonné et al. 2016), whereas the three genera have also been recovered in a polytomy by some phylogenetic analyses (e.g. Bell et al. 2019). Based on the results of these phylogenetic analyses and the geographic

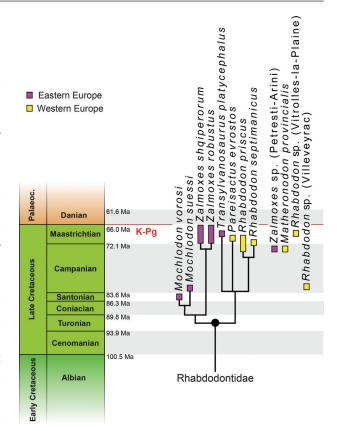


Figure 3. Phylogenetic relationships and temporal distribution of the Rhabdodontidae. The relationships within Rhabdodontidae primarily follow Dieudonné et al. (2021), as well as Párraga and Prieto-Márquez (2019) for the relationships of Pareisactus. The phylogenetic relationships of Transylvanosaurus follow Augustin et al. (2022), who suggested a particularly close relationship between this taxon and Rhabdodon spp. from southern France based on morphological comparisons. The relationships of Matheronodon have not yet been explored by a phylogenetic analysis nor by detailed comparisons and, thus, it is not included in the cladogram. Similarly, Zalmoxes sp. from Petresti-Arini, Rhabdodon sp. from Villeveyrac and Rhabdodon sp. from Vitrolles-la-Plaine have not yet been incorporated into a phylogenetic analysis, but are included here, as these specimens represent the oldest respectively the youngest occurrences of rhabdodontids in Eastern and Western Europe (see text for explanations). The colour of the boxes denotes their distribution (purple for Eastern Europe, yellow for Western Europe).

distribution pattern of the then-known rhabdodontids, the presence of two rhabdodontid lineages has been suggested, one from Western Europe and the other from Eastern Europe (Ösi et al. 2012). The phylogenetic relationships of *Pareisactus evrostos* from north-eastern Spain were explored only by a single phylogenetic analysis that found it to be the sister-taxon to *Rhabdodon priscus*, thus making it a member of the same Western European rhabdodontid lineage (Párraga and Prieto-Márquez 2019). *Matheronodon* from southern France, on the other hand, has never been included in a phylogenetic analysis and, thus, its relationships with the other rhabdodontids remain currently unknown.

Intriguingly, a comparable 'eastern vs. western' dichotomous distribution pattern has been previously suggested for other latest Cretaceous European continental vertebrates as well, including turtles (Rabi et al. 2013; Csiki-Sava et al. 2015; Augustin et al. 2021), mammals (Csiki-Sava et al. 2015; Gheerbrant and Teodori 2021) and allodaposuchid crocodyliforms (Narváez et al. 2016; Blanco and Brochu 2017; Blanco 2021). Such a coherent pattern, as well as a high degree of regional faunal differences and endemism is usually linked to geographical isolation of the different islands of the Late Cretaceous European Archipelago (Fig. 4; for an overview, see Csiki-Sava et al. 2015). Meanwhile, the Santonian age of Mochlodon vorosi would indicate that the split between the western and the eastern rhabdodontid lineages must have occurred before the Santonian, after which the two clades evolved in isolation from each other through allopatric speciation (Ösi et al. 2012). Recently, however, this relatively simple and clear-cut biogeographical hypothesis has been challenged by Augustin et al. (2022), who postulated a particularly close relationship between the newly described Transylvanosaurus from western Romania and Rhabdodon spp. from southern France based on extensive morphological comparisons. Accordingly, these authors have, instead, suggested that at least one large-scale dispersal event must have happened within the 'western' European rhabdodontid lineage - either from western to eastern Europe or westward into the western European realm (Augustin et al. 2022).

At this point, it should be noted, however, that the in-group relationships of the Rhabdodontidae are still only incompletely understood. One of the main reasons for this lies in the fact that several rhabdodontids are known from only relatively few and often non-overlapping elements (e.g. Matheronodon, Pareisactus, Transylvanosaurus), making it difficult to firmly establish phylogenetic hypotheses for these taxa. Moreover, the two best-known rhabdodontid taxa, Rhabdodon and Zalmoxes, both of which have regularly been included into phylogenetic analyses (e.g. McDonald 2012; Ősi et al. 2012; Dieudonné et al. 2016, 2021; Bell et al. 2018, 2019; Madzia et al. 2018; Verdú et al. 2018; Barta and Norell 2021; Augustin et al. 2022; Poole 2022), await taxonomic revision (see above). All of this currently hinders exploring the phylogenetic relationships of rhabdodontids in more detail, both within the group, but also with other ornithischian dinosaurs. Accordingly, the relationships of the different rhabdodontids, as well as the biogeographical scenarios based on these, should be viewed with caution pending the discovery of more complete specimens and the taxonomic revision of certain taxa.

The palaeoecology and extinction of the Rhabdodontidae

Assessments concerning rhabdodontid palaeoecology have been made early on and one of the first to hypothesise rather extensively on this topic was, again, Franz Nopcsa, considered one of the pioneers of dinosaur palaeobiology (Weishampel and Reif 1984). In his detailed description

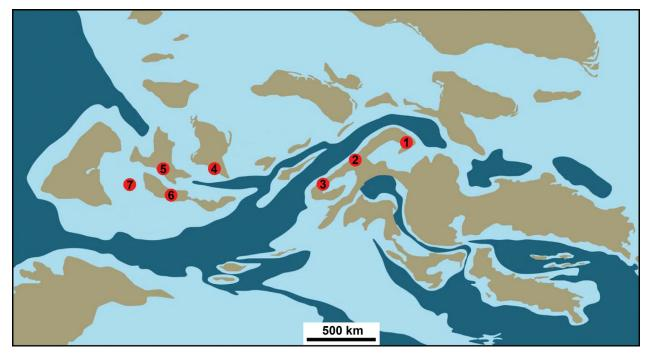


Figure 4. Palaeogeographic map of Europe during the latest Cretaceous (late Campanian), with the location of the most important rhabdodontid-bearing assemblages. **1** Transylvania (including the Hateg, Transylvanian and Rusca Montană basins), western Romania. **2** Iharkút, western Hungary. **3** Muthmannsdorf, eastern Austria. **4** Eastern southern France. **5** Western southern France. **6** Northern Spain. **7** Central Spain. Note that the position and the extent of the different islands was slightly different before and after the late Campanian. In particular, during the Maastrichtian, the emergent landmasses were more extensive, meaning that the uppermost Cretaceous strata from central Spain (7) were deposited in a predominantly continental environment. Modified after Blanco (2021).

of the skull anatomy of the Transylvanian 'Mochlodon' (i.e. Zalmoxes), Nopcsa (1902) concluded that, based on tooth morphology, the movement of the jaws was exclusively vertical and that the abrasion pattern of the teeth indicates a scissor-like shearing action. He was, however, not the first to propose such a kind of masticatory mechanism since, two decades before, Seeley (1881) already suggested a scissor-like chewing action in Mochlodon suessi based on tooth wear. In addition, Nopcsa (1914) suggested that the presence of a sharp beak and the teeth adapted for chewing (Fig. 5A, G) indicate consumption of food items that were hard on the outside, but internally soft. He further reasoned that the rhabdodontids from 'Szentpéterfalva' (= Sânpetru) in the Haţeg Basin were living in the same area where their remains have been found, because they are so abundant at this locality and because juveniles have been found there (Nopcsa 1914). Since he interpreted the Sânpetru deposits as those of a shallow freshwater swamp, he regarded the rhabdodontids as swamp dwellers (Nopcsa 1914), a notion that he reiterated thereafter on several occasions (Nopcsa 1915, 1923). Contrary to Nopcsa's interpretation, more recent sedimentological investigations demonstrated that the Sibişel Valley succession (i.e. the stratotype section of the Sînpetru Formation) were, in fact, deposited on a poorly channelised alluvial plain drained by braided river systems, which comprised active channels, wetlands, well-drained floodplains and higher-lying drier areas (e.g. Therrien 2006; Therrien et al. 2009).

Albeit this alternative sedimentological and palaeoenvironmental interpretation of the Sibisel Valley deposits was first proposed by Grigorescu (1983), he also noted that, based on taphonomical considerations, rhabdodontids (along with hadrosaurs and turtles) were likely residents of swampy areas within this diverse palaeoenvironmental mosaic - this conclusion appears to be largely a holdover of Nopcsa's earlier habitat preference assessments. Subsequently, however, an extensive taphonomic survey of the latest Cretaceous vertebrates from the Hateg Basin demonstrated that rhabdodontid remains are present in all of these different palaeoenvironmental settings and, despite earlier claims to the contrary, are commonly found in well-drained palaeoenvironments (Csiki et al. 2010). Therefore, these animals were almost certainly not limited to swamps or lacustrine environments as suggested before, but instead were inhabiting all palaeobiotopes represented by the deposits of the Hateg Basin (Csiki et al. 2010). Interestingly, rhabdodontid remains with similar taphonomic features - and, thus, common taphonomic histories - pertaining to several different Zalmoxes individuals of different sizes have been found together in certain bonebeds in the Hateg Basin, suggesting that these animals might have been gregarious (Csiki et al. 2010). A similar conclusion is suggested by the occurrence of at least six individuals of different sizes at the monotaxic Vegagete fossil locality that all belong to the 'Vegagete ornithopod', most probably a rhabdodontomorph (Dieudonné et al. 2020, 2021,

2023), indicating that the presence of a gregarious habit may had been the ancestral condition within this lineage.

During the past decades, especially the feeding behaviour and potential diet of rhabdodontids received a great deal of attention. In his monograph on ornithopod jaw mechanisms, Weishampel (1984) described the intracranial joints in more than 50 ornithopod taxa, including 'Mochlodon' (most specimens examined for this taxon pertain to Zalmoxes, albeit a few belong to Rhabdodon and Mochlodon as well). Based on the morphology and the distribution of these joints, it was concluded that the more derived ornithopods (including 'Mochlodon') utilised a transverse power stroke to chew their food that was accomplished by the mobilisation of the upper jaws (i.e. pleurokinesis; Weishampel 1984). The presence of this kind of cranial kinesis and the associated chewing mechanism was later suggested specifically for Zalmoxes as well (Weishampel et al. 2003), although the authors noted a deviation from the general pleurokinetic bauplan characterising the derived ornithopods, one that probably limited the degree of intracranial mobility and might represent an adaptation to process hard food items. Lately, the pleurokinetic skull model has been questioned in some hadrosaurids (Rybczynski et al. 2008; Cuthbertson et al. 2012). As no articulated cranial material, upon which the conditions for pleurokinesis can be demonstrated (Holliday and Witmer 2008), is yet available for Zalmoxes or, indeed, for any other rhabdodontid either, the occurrence of such a feeding mechanism cannot be currently confirmed for these basal ornithopods. Thus, the description of more complete and articulated cranial elements would greatly increase our knowledge of potential intracranial kinesis and the functioning of their masticatory apparatus.

Furthermore, large jaw adductor muscle chambers in Zalmoxes coupled with robust jaws and a well-developed coronoid process of the lower jaw are indicators of a high bite strength (Weishampel et al. 2003). Taken together with the mesiodistally enlarged teeth of certain rhabdodontids (i.e. Matheronodon) and the high-angled wear-surface of the teeth, these features indicate that the masticatory apparatus of at least some rhabdodontids was adapted for powerful slicing action (Godefroit et al. 2017), an interpretation very similar to those of Seeley (1881) and Nopcsa (1902) discussed above. Moreover, it was suggested that the relatively narrow jaw tips (Fig. 5E, F), which, in life, were most likely covered by a keratinous beak, could indicate that Zalmoxes was a selective feeder (Weishampel et al. 2003). Godefroit et al. (2017) further argued that the enlarged teeth of Matheronodon represent an adaptation for the crushing of tough and woody or fibrous food items. Taking the palaeobotanical data of various rhabdodontid-bearing localities into consideration, Godefroit et al. (2017) hypothesised that rhabdodontids fed primarily on tough plant parts with a high sclerenchyma fibre content, like the palms Sabalites and Pandanites, both of which are known from the Campanian Grünbach Formation of Austria (Kvaček and Herman 2004), the Maastrichtian of north-eastern

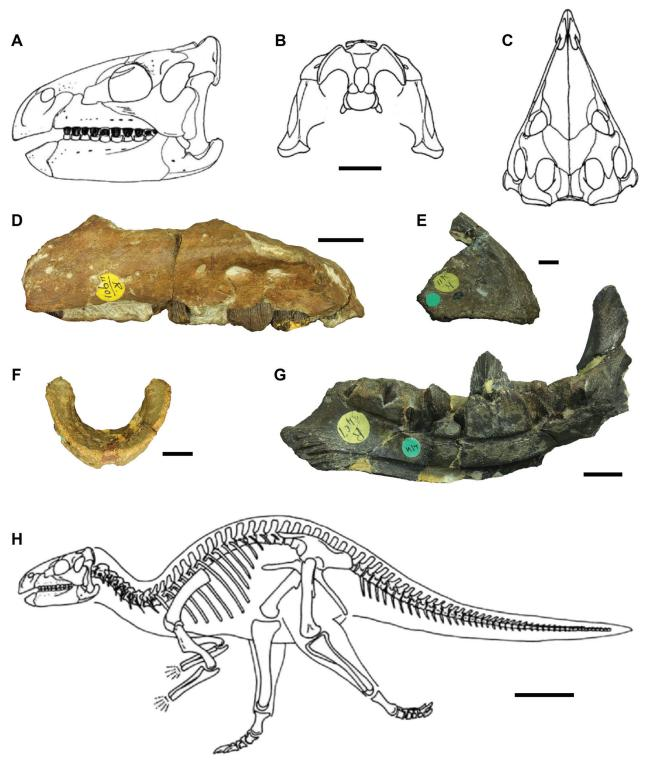


Figure 5. Anatomy of the Rhabdodontidae. A–C. Skull reconstruction of *Z. robustus* in left lateral view (A), posterior view (B), and dorsal view (C). Modified after Weishampel et al. (2003). D. Maxillary of *Z. robustus* (NHMUK R.4901) in medial view. E. Premaxillary of *Z. robustus* (NHMUK R.3411) in right lateral view. F. Predentary of *Z. robustus* (NHMUK R.3410) in dorsal view. G. Right dentary of *Z. robustus* (NHMUK R.3407) in medial view. H. Skeletal reconstruction of *Zalmoxes robustus*. Modified after Weishampel et al. (2003). All specimens figured (i.e. D–G) are historical Nopcsa specimens from his Quarry 1 (for details, see text). Photos (D–G) kindly provided by János Magyar. Scale bars: 5 cm (A–C); 1 cm (D–G); 20 cm (H).

Spain (Marmi et al. 2010, 2014) and the Maastrichtian of Transylvania (Popa et al. 2014).

Apart from cranial anatomy, two independent lines of evidence have also been used to infer the feeding ecology of rhabdodontids – stable isotope analysis and multiproxy dentition analysis. Stable isotope analysis of rhabdodontid teeth from the Hateg Basin suggested that these animals mainly ingested C3 plants (Bojar et al. 2010). Remarkably,

the similarity of δ 13C values between rhabdodontid and hadrosauroid teeth from the same locality of the Hateg Basin was interpreted by Bojar et al. (2010) to reflect the absence of large-scale habitat partitioning between representatives of the two ornithopod clades. Furthermore, dental microwear analysis has been applied to teeth of Mochlodon vorosi from Iharkút (Hungary) revealing straight and parallel micro-striations that likely reflect orthal jaw movement, while the high tooth formation rates in this taxon imply an abrasive diet (Virág and Ősi 2017). The dental microwear pattern of Mochlodon vorosi further indicates that this animal was a low-browsing herbivore (browsing height up to 1 m above ground level) that fed on particularly tough vegetation (Ösi et al. 2022). Meanwhile, differences found in microwear pattern between this rhabdodontid and hadrosaurs likely reflect different feeding ecologies (Ösi et al. 2022), an observation that is consistent with (and explains) the large-scale habitat sharing of rhabdodontids and hadrosauroids noted in the Romanian faunas by Bojar et al. (2010). Despite a similar and partially overlapping browsing height in Mochlodon and hadrosaurs, the rhabdodontid probably fed on higher-growing plants, which were either tougher or were processed more vigorously (Ősi et al. 2022). Similarly, a different microwear pattern identified in the ankylosaurian Hungarosaurus (as compared to M. vorosi) demonstrates different feeding strategies and niche partitioning between these two sympatric herbivorous dinosaurs, with Hungarosaurus probably feeding on softer plants and/or processing its fodder less intensively (Ösi et al. 2022).

Recently, Augustin et al. (2022) suggested that niche partitioning was probably present between the two sympatric rhabdodontid genera from the Hateg Basin, Zalmoxes and Transylvanosaurus. Although they attained a roughly similar body size, Transylvanosaurus differs considerably from the sympatric Zalmoxes in its cranial morphology having had a much wider and lower skull (Augustin et al. 2022). The markedly different skull proportions, such as a larger attachment site for m. rectus capitis ventralis and m. protractor pterygoideus in Transylvanosaurus, most likely were correlated with different development of the corresponding muscles involved in the feeding process (for details, see Augustin et al. 2022). Ultimately, such differences might reflect distinct feeding adaptations and corresponding niche partitioning between the sympatric rhabdodontids from the Hateg Basin (Augustin et al. 2022). Generally, the co-occurrence of at least two rhabdodontid species was not uncommon: in the upper Campanian-lower Maastrichtian of north-eastern Spain, Rhabdodon sp. occurs alongside Pareisactus evrostos (Pereda-Suberbiola and Sanz 1999; Párraga and Prieto-Márquez 2019), while coeval deposits of southern France yielded the two species Rhabdodon priscus and R. septimanicus, as well as Matheronodon provincialis (Buffetaut and Le Loeuff 1991; Chanthasit 2010; Godefroit et al. 2017). Conversely, only one rhabdodontid has, so far, been described from the slightly older European deposits, including Mochlodon vorosi from the Santonian of western Hungary, Mochlodon suessi from the lower Campanian

of eastern Austria (Seeley 1881; Ösi et al. 2012) and cf. *Rhabdodon priscus* from the lower Campanian of southern France (Buffetaut et al. 1996). Apparently, the co-occurrence of at least two rhabdodontids is characteristic for the later part of their evolutionary history (i.e. Late Campanian–Maastrichtian), whereas single species occurrences are present earlier (i.e. during the Santonian–Early Campanian). The question of whether this pattern is a true evolutionary phenomenon or simply the result of a more extensive fossil record in the later part of the Late Cretaceous cannot be answered conclusively for the time being.

Interestingly, the different sympatric rhabdodontids largely overlapped in body size, as is the case for Rhabdodon and Pareisactus from northern Spain (Párraga and Prieto-Márquez 2019), Rhabdodon and Matheronodon from southern France (Chanthasit 2010; Godefroit et al. 2017), as well as Zalmoxes and Transylvanosaurus from western Romania (Weishampel et al. 2003; Ösi et al. 2012; Augustin et al. 2022). Whether niche partitioning was commonly present between the different sympatric rhabdodontids (as suggested for Transylvanosaurus and Zalmoxes) is currently unknown, but it is to be expected given their largely overlapping body sizes (and thus feeding heights/ranges). At least for some taxa, the different shapes and proportions of the dentaries (Rhabdodon priscus versus R. septimanicus), as well as that of the dentition itself (Rhabdodon versus Matheronodon), definitively suggest some kind of difference in skull shape and proportions and, accordingly, in feeding mechanisms and food preferences and, thus, some degree of niche partitioning. Such niche partitioning may be better understood in the future either based on new and more complete discoveries of these different taxa and/or by using other, complementary approaches. Several methods commonly used to reconstruct certain palaeoecological aspects in fossil vertebrates have yet to be applied rigorously to rhabdodontids. This includes, but is not limited to, stable isotope analysis of their bones and teeth, dental microwear analysis, finite element analysis, biomechanics and myological reconstructions. Some of these, but not others, have already been applied to select taxa; as outlined above, stable isotope analysis has only been used for Zalmoxes so far, while dental microwear analysis has only been used for Mochlodon vorosi.

In addition to the habitat preferences and feeding ecology of rhabdodontids, several remarks about their posture and locomotion have been made. In their monograph on *Zalmoxes*, Weishampel et al. (2003) noted that it was a medium-sized ornithopod with a comparatively stocky build (Fig. 5H), with several peculiarities of the postcranium suggesting that its locomotion differed from that of other ornithopods and that it had a particularly wide gait when walking and running. Subsequently, Dumbravă et al. (2013) reconstructed the musculature of the *Zalmoxes* hind limb, based mainly on the partial *Z. shqiperorum* skeleton from Nălaţ-Vad (see also Godefroit et al. 2009) and other material from this locality, concluding that the rather ventral position of the fourth trochanter on the femur indicates that Z. shqiperorum was not a particularly fast runner. Although rhabdodontids are mostly envisioned as bipedal animals (for Zalmoxes, see Weishampel et al. 1991: fig. 11 and Weishampel et al. 2003: fig. 36; for Rhabdodon, see Garcia et al. 1999: fig. 2; for Mochlodon, see Ösi et al. 2012: fig. 15), at least Rhabdodon was also portrayed as quadrupedal (Pincemaille-Quillevere 2002: fig. 1; Chanthasit 2010: p. 121). This uncertainty concerning the posture and locomotion of rhabdodontids is primarily due to a lack of relatively complete and articulated skeletons (albeit see Vremir et al. 2017). Even the most complete rhabdodontid skeletons described thus far (i.e. MHN AIX PV 199 assigned to Rhabdodon priscus and UBB NVZ1 assigned to Zalmoxes shqiperorum) lack substantial parts of the postcranium, such as the front limbs (in MHN AIX PV 199) or the majority of the vertebral column (in UBB NVZ1).

Recently, Dieudonné et al. (2023) used several proxies for the posture of ornithopods (based on hind limb morphology) to evaluate the possible posture of rhabdodontomorphs. They concluded that the 'Vegagete ornithopod' and Mochlodon vorosi switched from quadrupedality to bipedality during ontogeny, whereas Muttaburrasaurus and some derived rhabdodontids of the Late Cretaceous (i.e. Zalmoxes and Rhabdodon) retained a quadrupedal posture until late in ontogeny or even into adulthood. Moreover, based on the histology of long bones, these authors suggested that the rhabdodontomorph 'Vegagete ornithopod' grew very rapidly and likely had a high basal metabolic rate (Dieudonné et al. 2023). Conversely, the bone histology of Zalmoxes likely indicates relatively slow growth (Benton et al. 2010). Ősi et al. (2012) examined the growth stage of several different rhabdodontids based on histological thin sections of Mochlodon vorosi, M. suessi, Zalmoxes robustus, Z. shqiperorum and Rhabdodon spp. and concluded that they all had largely similar growth rates, despite their varying adult body sizes with reconstructed (sub-)adult body lengths of 1.4 m in M. suessi, 1.8 m in M. vorosi, 2.4 m in Z. robustus, 2.5 m in Z. shqiperorum and 5.9 m in Rhabdodon spp. Similarly, Prondvai (2014) found a consistent growth pattern in the three rhabdodontids examined (i.e. Rhabdodon, Zalmoxes, Mochlodon) that is characterised by the early onset of cyclical growth and secondary remodelling, although Rhabdodon seems to have undergone a prolonged phase of fast growth compared to Zalmoxes and Mochlodon. Interestingly, Ösi et al. (2012) were able to show that the ancestral body size of rhabdodontids was likely close to that of Zalmoxes by mapping the femoral length on to the results of their phylogenetic analysis. Therefore, Zalmoxes likely did not undergo dwarfism, as has been reconstructed for other dinosaurs from the latest Cretaceous Transylvanian Island, such as for the titanosaur Magyarosaurus (Stein et al. 2010) and, instead, Rhabdodon underwent autapomorphic gigantism, whereas Mochlodon might have been characterised by phylogenetic body size reduction (Ösi et al. 2012).

Interestingly, rhabdodontids seem to have died out well before the K/Pg extinction event in Western Europe (i.e. in the early late Maastrichtian), while they survived much longer (i.e. well into the late Maastrichtian) in Eastern Europe (at the least, in Romania). In the Ibero-Armorican realm, the titanosaur-rhabdodontid-nodosaurid fauna of the Late Campanian-early Maastrichtian was replaced by a hadrosauroid-titanosaur dominated fauna in the later Maastrichtian, with rhabdodontids and nodosaurids apparently going extinct by the early late Maastrichtian, approximately 69 Ma ago (Le Loeuff et al. 1994; Buffetaut et al. 1997; Vila et al. 2016). Several vertebrate groups were affected by this faunal turnover in Ibero-Armorica, the main herbivores of the assemblage first of all; meanwhile and remarkably, such a faunal change did not occur in the Transylvanian realm despite the same clades being also represented there and all major herbivorous taxa appear to have survived for the quasi-entirety of the time span covered by the local fossil record, i.e. from the latest Campanian to late Maastrichtian (Csiki-Sava et al. 2016). Therefore, the Transylvanian landmass seems to be characterised by relatively higher-level faunal stability when compared to the Ibero-Armorican Island (Csiki-Sava et al. 2015, 2016). The reasons leading to the disappearance of rhabdodontids in Western Europe in the early late Maastrichtian are not entirely clear, but it has been hypothesised that palaeogeographic changes might have resulted in the immigration of new taxa on to the Ibero-Armorican landmass (Vila et al. 2016). In particular, the arrival of different clades of hadrosauroids and their subsequent dominance in the Maastrichtian faunas of the Ibero-Armorican Island might have caused the extinction of rhabdodontids, as they potentially occupied similar ecological niches (Vila et al. 2016; but see above). However, it cannot be ruled out that rhabdodontids (and nodosaurids) were already in decline because of another environmental or ecological factor(s) and hadrosauroids simply took advantage of unoccupied niches vacated through the demise of the former taxa (Vila et al. 2016).

One possible environmental factor that might have changed during this time interval, with impact on to the noted faunal replacement, is the nature of the primary producers, i.e. the structure and taxonomic composition of the vegetation supporting the megaherbivores. Although data from related forms in Western Europe are still scarce, tooth structure and tooth wear suggest that Mochlodon (and, by extension, possibly all rhabdodontids) and Hungarosaurus (and, by extension, possibly all struthiosaurine nodosaurids) show a tooth wear characterised by high number of pits, more typical of browsers (Ösi et al. 2022). The extremely wide teeth of Matheronodon were also adapted to cut tougher plant parts (Godefroit et al. 2017). In contrast, microwear patterns of hadrosauroid teeth are known to be scratch-dominated (Fiorillo 2011; Mallon and Anderson 2014; A. Ösi pers. obs.), which may indicate a fundamentally grazer-type lifestyle (Williams et al. 2009). What is clear concerning the faunal turnover in the western European fauna is that herbivorous groups with pit-dominated microwear patterns (rhabdodontids and nodosaurids) are followed by hadrosauroids with a scratch-dominated microwear pattern. This may indicate

a change in the available plant food, for example, the development of more open areas and the spread of a 'grassland'-type ground vegetation. In contrast, the eastern part of the Archipelago may not have undergone such a dramatic change in flora, allowing rhabdodontids and nodo-saurids to persist until the end of the Cretaceous. All this is only a hypothesis until at least more details of the floral record and evolution supports it. Regardless of the exact cause(s) of their demise in Western Europe, rhabdodontids survived until shortly before the K/Pg extinction event in Transylvania and were amongst the last non-avian dinosaurs still present before the end of the Cretaceous.

Acknowledgements

This contribution originated from, and took shape during, the PhD research activity of FJA, who would like to thank his two supervisors Hervé Bocherens and Andreas T. Matzke (both University of Tübingen) for their support and insightful discussions. AŐ was supported by the NKFIH OTKA K 131597 project. We would also like to thank János Magyar (Eötvös Loránd University, Budapest) and Eric Buffetaut (Paris Sciences et Lettres Research University) for providing several photos of rhabdodontid specimens. Finally, we are very grateful to the editor Florian Witzmann for his support during the publication process as well as to the two reviewers Daniel Madzia and Penélope Cruzado-Caballero for their comments and suggestions that significantly improved the quality of the manuscript.

References

- Abel O (1919) Die Stämme der Wirbeltiere. Vereinigung wissenschaftlicher Verleger Walter de Gruyter & Co., Berlin und Leipzig. https:// doi.org/10.5962/bhl.title.2114
- Allain R, Suberbiola XP (2003) Dinosaurs of France. Comptes Rendus Palevol 2: 27–44. https://doi.org/10.1016/S1631-0683(03)00002-2
- Andrzejewski KA, Winkler DA, Jacobs LL (2019) A new basal ornithopod (Dinosauria: Ornithischia) from the Early Cretaceous of Texas. PLoS ONE 14: e0207935. https://doi.org/10.1371/journal. pone.0207935
- Augustin FJ, Bastiaans D, Dumbravă MD, Csiki-Sava Z (2022) A new ornithopod dinosaur, *Transylvanosaurus platycephalus* gen. et sp. nov. (Dinosauria: Ornithischia), from the Upper Cretaceous of the Hateg Basin, Romania. Journal of Vertebrate Paleontology 42: e2133610. https://doi.org/10.1080/02724634.2022.2133610
- Augustin FJ, Csiki-Sava Z, Matzke AT, Botfalvai G, Rabi M (2021) A new latest Cretaceous pleurodiran turtle (Testudinata: *Dortokidae*) from the Hateg Basin (Romania) documents end-Cretaceous faunal provinciality and selective survival during the K-Pg extinction. Journal of Systematic Palaeontology 19: 1059–1081. https://doi.org /10.1080/14772019.2021.2009583
- Augustin FJ, Dumbravă MD, Bastiaans D, Csiki-Sava Z (2023) Reappraisal of the braincase anatomy of the ornithopod dinosaurs *Telmatosaurus* and *Zalmoxes* from the Upper Cretaceous of the

Hateg Basin (Romania) and the taxonomic reassessment of some previously referred specimens. PalZ 97: 129–145. https://doi.org/10.1007/s12542-022-00621-x

- Barta DE, Norell MA (2021) The osteology of *Haya griva* (Dinosauria: Ornithischia) from the Late Cretaceous of Mongolia. Bulletin of the American Museum of Natural History 445: 1–111. https://doi. org/10.1206/0003-0090.445.1.1
- Bartholomai A, Molnar RE (1981) Muttaburrasaurus, a new iguanodontid (Ornithischia: Ornithopoda) dinosaur from the Lower Cretaceous of Queensland. Memoirs of the Queensland Museum 20: 319–349.
- Bell PR, Brougham T, Herne MC, Frauenfelder T, Smith ET (2019) Fostoria dhimbangunmal, gen. et sp. nov., a new iguanodontian (Dinosauria, Ornithopoda) from the mid-Cretaceous of Lightning Ridge, New South Wales, Australia. Journal of Vertebrate Paleontology 39: e1564757. https://doi.org/10.1080/02724634.2019.1564757
- Bell PR, Herne MC, Brougham T, Smith ET (2018) Ornithopod diversity in the Griman Creek Formation (Cenomanian), New South Wales, Australia. PeerJ 6: e6008. https://doi.org/10.7717/peerj.6008
- Benton MJ, Csiki Z, Grigorescu D, et al (2010) Dinosaurs and the island rule: the dwarfed dinosaurs from Hateg Island. Palaeogeography, Palaeoclimatology, Palaeoecology 293: 438–454. https://doi. org/10.1016/j.palaeo.2010.01.026
- Blanco A (2021) Importance of the postcranial skeleton in eusuchian phylogeny: reassessing the systematics of allodaposuchid crocodylians. PLoS ONE 16: e0251900. https://doi.org/10.1371/journal. pone.0251900
- Blanco A, Brochu CA (2017) Intra- and interspecific variability in allodaposuchid crocodylomorphs and the status of western European taxa. Historical Biology 29: 495–508. https://doi.org/10.1080/0891 2963.2016.1201081
- Bojar A-V, Csiki Z, Grigorescu D (2010) Stable isotope distribution in Maastrichtian vertebrates and paleosols from the Hateg Basin, South Carpathians. Palaeogeography, Palaeoclimatology, Palaeoecology 293: 329–342. https://doi.org/10.1016/j.palaeo.2009.08.027
- Botfalvai G, Csiki-Sava Z, Grigorescu D, Vasile Ş (2017) Taphonomical and palaeoecological investigation of the Late Cretaceous (Maastrichtian) Tuştea vertebrate assemblage (Romania; Hateg Basin) - insights into a unique dinosaur nesting locality. Palaeogeography, Palaeoclimatology, Palaeoecology 468: 228–262. https://doi. org/10.1016/j.palaeo.2016.12.003
- Boyd CA (2015) The systematic relationships and biogeographic history of ornithischian dinosaurs. PeerJ 3: e1523. https://doi.org/10.7717/ peerj.1523
- Brinkmann W (1986) *Rhabdodon* Matheron, 1869 (Reptilia, Ornithischia): proposed conservation by suppression of *Rhabdodon* Fleishmann, 1831 (Reptilia, Serpentes). Bulletin of Zoological Nomenclature 43: 269–272. https://doi.org/10.5962/bhl.part.447
- Brinkmann W (1988) Zur Fundgeschichte und Systematik der Ornithopoden (Ornitischia, Reptilia) aus der Ober-Kreide von Europa. Documenta Naturae 45: 1–157.
- Brusatte SL, Dumbravă M, Vremir M, Csiki-Sava Z, Totoianu R, Norell MA (2017) A catalog of *Zalmoxes* (Dinosauria: Ornithopoda) specimens from the Upper Cretaceous Nălaţ-Vad locality, Haţeg Basin, Romania. American Museum Novitates 3884: 1–36. https://doi. org/10.1206/3884.1
- Brusatte SL, Vremir M, Watanabe A, Csiki-Sava Z (2013) An infant ornithopod dinosaur tibia from the Late Cretaceous of Sebes, Romania. Terra Sebus, Acta Musei Sabesiensis 5: 627–644.

- Buffetaut E, Costa G, Le Loeuff J, Michel M, Jean-Claude R, Xavier V, Haiyan T (1996) An Early Campanian vertebrate fauna from the Villeveyrac Basin (Hérault, Southern France). Neues Jahrbuch für Geologie und Paläontologie - Monatshefte 1(1996): 1–16. https:// doi.org/10.1127/njgpm/1996/1996/1
- Buffetaut E, Le Loeuff J (1991) Une nouvelle espèce de *Rhabdodon* (Dinosauria, Ornithischia) du Crétacé supérieur de l'Hérault (Sud de la France). Comptes Rendus de l'Académie des Sciences, Sér 2, Mécanique, physique, chimie, sciences de l'univers, sciences de la terre 312: 943–948.
- Buffetaut E, Le Loeuff J, Cavin L, Duffaud S, Gheerbrant E, Laurent Y, Martin M, Rage J-C, Tong H, Vasse D (1997) Late Cretaceous non-marine vertebrates from southern France: A review of recent finds. Geobios 30: 101–108. https://doi.org/10.1016/S0016-6995(97)80015-0
- Bunzel E (1871) Die Reptilfauna der Gosau-Formation in der Neuen Welt bei Wiener-Neustadt. Abhandlungen der Kaiserlich Königlichen Geologischen Reichsanstalt 5: 1–18.
- Butler RJ, Upchurch P, Norman DB (2008) The phylogeny of the ornithischian dinosaurs. Journal of Systematic Palaeontology 6: 1–40. https://doi.org/10.1017/S1477201907002271
- Chanthasit P (2010) The ornithopod dinosaur *Rhabdodon* from the Late Cretaceous of France: anatomy, systematics and paleobiology. Université Claude Bernard.
- Codrea V, Vremir M, Jipa C, Godefroit P, Csiki Z, Smith T, Fărcaş C (2010) More than just Nopcsa's Transylvanian dinosaurs: A look outside the Hateg Basin. Palaeogeography, Palaeoclimatology, Palaeoecology 293: 391–405. https://doi.org/10.1016/j.palaeo.2009.10.027
- Codrea VA, Godefroit P (2008) New Late Cretaceous dinosaur findings from northwestern Transylvania (Romania). Comptes Rendus Palevol 7: 289–295. https://doi.org/10.1016/j.crpv.2008.03.008
- Codrea VA, Vremir M, Jipa C, et al. (2012) First discovery of Maastrichtian (latest Cretaceous) terrestrial vertebrates in Rusca Montană Basin (Romania). In: Godefroit P (Ed.) Bernissart Dinosaurs and Early Cretaceous Terrestrial Ecosystems. Indiana University Press, Bloomington, 570–581.
- Cooper MR (1985) A revision of the ornithischian dinosaur *Kangna-saurus coetzeei* Haughton, with a classification of the Ornithischia. Annals of the South African Museum 95: 281.
- Csiki Z, Grigorescu D, Codrea VA, Therrien F (2010) Taphonomic modes in the Maastrichtian continental deposits of the Hateg Basin, Romania – palaeoecological and palaeobiological inferences. Palaeogeography, Palaeoclimatology, Palaeoecology 293: 375–390. https://doi.org/10.1016/j.palaeo.2009.10.013
- Csiki-Sava Z, Buffetaut E, Ősi A, Pereda-Suberbiola X, Brusatte SL (2015) Island life in the Cretaceous – faunal composition, biogeography, evolution, and extinction of land-living vertebrates on the Late Cretaceous European archipelago. ZooKeys 469: 1–161. https://doi.org/10.3897/zookeys.469.8439
- Csiki-Sava Z, Vremir M, Vasile Ş, Brusatte SL, Dyke G, Naish D, Norell MA, Totoianu R (2016) The east side story – the Transylvanian latest Cretaceous continental vertebrate record and its implications for understanding Cretaceous–Paleogene boundary events. Cretaceous Research 57: 662–698. https://doi.org/10.1016/j.cretres.2015.09.003
- Cuthbertson RS, Tirabasso A, Rybczynski N, Holmes RB (2012) Kinetic limitations of intracranial joints in *Brachylophosaurus canadensis* and *Edmontosaurus regalis* (Dinosauria: Hadrosauridae), and their implications for the chewing mechanics of hadrosaurids. The Anatomical Record 295: 968–979. https://doi.org/10.1002/ar.22458

- Dieudonné PE, Baldor FT-F, Huerta-Hurtado P (2020) Unrelated ornithopods with similar tooth morphology in the vicinity of Salas de los Infantes (Burgos Province, Spain): an intriguing case-study. Journal of Iberian Geology 46: 403–417. https://doi.org/10.1007/s41513-020-00140-1
- Dieudonné P-E, Cruzado-Caballero P, Godefroit P, Tortosa T (2021) A new phylogeny of cerapodan dinosaurs. Historical Biology 33: 2335–2355. https://doi.org/10.1080/08912963.2020.1793979
- Dieudonné P-É, Fernández-Baldor FT, Stein K (2023) Histogenesis and growth dynamics of the tiny Vegagete rhabdodontomorph hindlimb (Ornithischia, Ornithopoda): Paleoecological and evolutionary implications. Cretaceous Research 141: 105342. https://doi. org/10.1016/j.cretres.2022.105342
- Dieudonné P-E, Tortosa T, Torcida Fernández-Baldor FT, Canudo JI, Díaz-Martínez I (2016) An unexpected early rhabdodontid from Europe (Lower Cretaceous of Salas de los Infantes, Burgos Province, Spain) and a re-examination of basal iguanodontian relationships. PLoS ONE 11: e0156251. https://doi.org/10.1371/journal.pone.0156251
- Dumbravă M, Codrea VA, Solomon A, Razvan A (2013) Hind leg myology of the Maastrichtian (latest Cretaceous) euornithischian dinosaur Zalmoxes shquiperorum from the Haţeg Basin, Romania: preliminary data. Oltenia Studii şi comunicări Știinţele Naturii 29: 7–18.
- Fiorillo AR (2011) Microwear patterns on the teeth of northern high latitude hadrosaurs with comments on microwear patterns in hadrosaurs as a function of latitude and seasonal ecological constraints. Palaeontologia Electronica 14: 1–17.
- Fleischmann FL (1831) Dalmatiae Nova Serpentum Genera. Heyder, Erlangen.
- Garcia G, Pincemaille M, Vianey-Liaud M, Marandat B, Lorenz E, Cheylan G, Cappetta H, Michaux J, Sudre J (1999) Découverte du premier squelette presque complet de *Rhabdodon priscus* (Dinosauria, Ornithopoda) du Maastrichtien inférieur de Provence. Comptes Rendus de l'Académie des Sciences - Series IIA - Earth and Planetary Science 328: 415–421. https://doi.org/10.1016/S1251-8050(99)80108-6
- Gheerbrant E, Teodori D (2021) An enigmatic specialized new eutherian mammal from the Late Cretaceous of Western Europe (Northern Pyrenees). Comptes Rendus Palevol 20: 207–223. https://doi. org/10.5852/cr-palevol2021v20a13
- Godefroit P, Codrea V, Weishampel DB (2009) Osteology of Zalmoxes shqiperorum (Dinosauria, Ornithopoda), based on new specimens from the Upper Cretaceous of Nălaţ-Vad (Romania). Geodiversitas 31: 525–553. https://doi.org/10.5252/g2009n3a3
- Godefroit P, Garcia G, Gomez B, Stein K, Cincotta A, Lefèvre U, Valentin X (2017) Extreme tooth enlargement in a new Late Cretaceous rhabdodontid dinosaur from Southern France. Scientific Reports 7: 13098. https://doi.org/10.1038/s41598-017-13160-2
- Grigorescu D (2010) The Latest Cretaceous fauna with dinosaurs and mammals from the Hateg Basin – a historical overview. Palaeogeography, Palaeoclimatology, Palaeoecology 293: 271–282. https://doi. org/10.1016/j.palaeo.2010.01.030
- Grigorescu D (1983) A stratigraphic, taphonomic and paleoecologic approach to a "forgotten land": the dinosaur-bearing deposits from the Hateg Basin (Transylvania-Romania). Acta Palaeontologica Polonica 28: 103–121.
- Herne MC, Nair JP, Evans AR, Tait AM (2019) New small-bodied ornithopods (Dinosauria, Neornithischia) from the Early Cretaceous Wonthaggi Formation (Strzelecki Group) of the Australian-Antarctic rift system, with revision of *Qantassaurus intrepidus* Rich and

Vickers-Rich, 1999. Journal of Paleontology 93: 543–584. https:// doi.org/10.1017/jpa.2018.95

- Holliday CM, Witmer LM (2008) Cranial kinesis in dinosaurs: intracranial joints, protractor muscles, and their significance for cranial evolution and function in diapsids. Journal of Vertebrate Paleontology 28: 1073–1088. https://doi.org/10.1671/0272-4634-28.4.1073
- Huene F von (1956) Paläontologie und Phylogenie der niederen Tetrapoden. Gustav Fischer Verlag, Jena.
- International Commission on Zoological Nomenclature (1988) Opinion 1483. *Rhabdodon* Matheron, 1869 (Reptilia, Ornithischia): conserved. Bulletin of Zoological Nomenclature 45: 85–86.
- Jianu C-M (1994) A right dentary of *Rhabdodon priscus* Matheron 1869 (Reptilia: Ornithischia) from the Maastrichtian of the Hateg Basin (Romania). Sargetia 16: 29–35.
- Kvaček J, Herman AB (2004) Monocotyledons from the Early Campanian (Cretaceous) of Grünbach, Lower Austria. Review of Palaeobotany and Palynology 128: 323–353. https://doi.org/10.1016/ S0034-6667(03)00154-4
- Lapparent AF de (1947) Les dinosauriens du Crétacé supérieur du Midi de la France. Mémoires de la Société géologique de France 26: 1–54.
- Le Loeuff J, Buffetaut E, Martin M (1994) The last stages of dinosaur faunal history in Europe: a succession of Maastrichtian dinosaur assemblages from the Corbières (southern France). Geological Magazine 131: 625–630. https://doi.org/10.1017/S0016756800012413
- Madzia D, Boyd CA, Mazuch M (2018) A basal ornithopod dinosaur from the Cenomanian of the Czech Republic. Journal of Systematic Palaeontology 16: 967–979. https://doi.org/10.1080/14772019.2017.1371258
- Madzia D, Jagt JWM, Mulder EWA (2020) Osteology, phylogenetic affinities and taxonomic status of the enigmatic late Maastrichtian ornithopod taxon *Orthomerus dolloi* (Dinosauria, Ornithischia). Cretaceous Research 108: 104334. https://doi.org/10.1016/j.cretres.2019.104334
- Madzia D, Arbour VM, Boyd CA, Farke AA, Cruzado-Caballero P, Evans DC (2021) The phylogenetic nomenclature of ornithischian dinosaurs. PeerJ 9: e12362. https://doi.org/10.7717/peerj.12362
- Mallon JC, Anderson JS (2014) The functional and palaeoecological implications of tooth morphology and wear for the megaherbivorous dinosaurs from the Dinosaur Park Formation (upper Campanian) of Alberta, Canada. PLoS ONE 9: e98605. https://doi.org/10.1371/ journal.pone.0098605
- Marmi J, Gomez B, Martín-Closas C, Villalba-Breva S, Daviero-Gomez V (2014) Diversified fossil plant assemblages from the Maastrichtian in Isona (southeastern Pyrenees). Review of Palaeobotany and Palynology 206: 45–59. https://doi.org/10.1016/j.revpalbo.2014.03.003
- Marmi J, Gomez B, Martín-Closas C, Villalba-Breva S (2010) A reconstruction of the fossil palm Sabalites longirhachis (Unger) J. Kvaček et Herman from the Maastrichtian of Pyrenees. Review of Palaeobotany and Palynology 163: 73–83. https://doi.org/10.1016/j. revpalbo.2010.10.007
- Maryanska T, Osmólska H (1985) On ornithischian phylogeny. Acta Palaeontologica Polonica 30: 137–150.
- Matheron P (1869) Notice sur les reptiles fossiles des dépôts fluviolacustres crétacés du bassin à lignite de Fuveau. Mémoires de l'Académie impériale des Sciences, Belles- Lettres et Arts de Marseille, 1–39.
- Matheron P (1846) Sur les terrains traversés par le souterrain de la Nerthe, près Marseille. Bulletin de la Société géologique de France 4: 261–269.

- Matheron P (1892) Sur les animaux vertébrés dans les couches d'eau douce crétacées du midi de la France. Compte Rendu de la Association Française pour l'Avancement des Sciences 20: 382–383.
- McDonald AT (2012) Phylogeny of basal iguanodonts (Dinosauria: Ornithischia): An update. PLoS ONE 7: e36745. https://doi. org/10.1371/journal.pone.0036745
- McDonald AT, Kirkland JI, DeBlieux DD, Madsen SK, Cavin J, Milner ARC, Panzarin L (2010) New Basal Iguanodonts from the Cedar Mountain Formation of Utah and the Evolution of Thumb-Spiked Dinosaurs. PLoS ONE 5: e14075. https://doi.org/10.1371/journal.pone.0014075
- Milner AR, Norman DB (1984) The biogeography of advanced ornithopod dinosaurs (Archosauria: Ornithischia)—a cladistic-vicariance model. In: Reif W-E, Westphal F (Eds) Third Symposium on Mesozoic Terrestrial Ecosystems, Short Papers. Attempto Verlag, Tübingen, 145–150.
- Müller AH (1968) Lehrbuch der Paläozoologie. Band III Vertebraten: Teil 2: Reptilien und Vögel. Gustav Fischer Verlag, Jena.
- Narváez I, Brochu CA, Escaso F, Pérez-García A, Ortega F (2016) New Spanish Late Cretaceous eusuchian reveals the synchronic and sympatric presence of two allodaposuchids. Cretaceous Research 65: 112–125. https://doi.org/10.1016/j.cretres.2016.04.018
- Nopcsa F (1897) Vorläufiger Bericht über das Auftreten von oberer Kreide im Hátszeger Thale in Siebenbürgen. Verhandlungen der kaiserlichköniglichen Akademie der Wissenschaften 14: 273–274.
- Nopcsa F (1899a) Jegyzetek Hátszeg vidékének geologiájához. Földtani Közlöny 29: 332–335.
- Nopcsa F (1899b) Bemerkungen zur Geologie der Gegend von Hátszeg. Földtani Közlöny 29: 360–362.
- Nopcsa F (1900) Dinosaurierreste aus Siebenbürgen I: Schädel von Limnosaurus transylvanicus nov. gen et sp. Denkschriften der königlichen Akademie der Wissenschaften Mathematisch-Naturwissenschaftliche Classe 68: 555–591.
- Nopcsa F (1901) Synopsis und Abstammung der Dinosaurier. Földtani Közlöny 31: 247–279.
- Nopcsa F (1902) Dinosaurierreste aus Siebenbürgen II. Schädelreste von *Mochlodon*. Mit einem Anhange: zur Phylogenie der Ornithopodiden. Denkschriften der königlichen Akademie der Wissenschaften Mathematisch-Naturwissenschaftliche Klasse 72: 149–175.
- Nopcsa F (1903) Sitzung der mathematisch-naturwissenschaftlichen Klasse vom 4. Juni 1903. Sonderabdruck aus dem akademischen Anzeiger 14.
- Nopcsa F (1904) Dinosaurierreste aus Siebenbürgen III. Weitere Schädelreste von Mochlodon. Denkschriften der königlichen Akademie der Wissenschaften Mathematisch-Naturwissenschaftliche Klasse, Wien 74: 229–263.
- Nopcsa F (1905) Zur Geologie der Gegend zwischen Gyulafehervár, Déva, Ruszkabanya und der Rumänischen Landesgrenze. Mitteilungen aus dem Jahrbuche der königlich ungarischen geologischen Reichsanstalt, Budapest 14: 93–279.
- Nopcsa F (1914) Die Lebensbedingungen der obercretacischen Dinosaurier Siebenbürgens. Centralblatt fur Mineralogie, Geologie und Paläontologie, 564–574.
- Nopcsa F (1915) Die Dinosaurier der siebenbürgischen Landesteile Ungarns. Mitteilungen aus dem Jahrbuche der königlich ungarischen geologischen Reichsanstalt, Budapest 23: 3–24.
- Nopcsa F (1923) On the geological importance of the primitive reptilian fauna in the uppermost Cretaceous of Hungary; with a description of a new tortoise (*Kallokibotion*). Quarterly Journal of

the Geological Society 79: 100–116. https://doi.org/10.1144/GSL. JGS.1923.079.01-04.08

- Nopcsa F (1925) Dinosaurierreste aus Siebenbürgen IV. Die Wirbelsäule von Rhabdodon und Orthomerus. Palaeontologica Hungarica 1: 273–304.
- Nopcsa F (1929) Sexual differences in ornithopodous dinosaurs. Palaeobiologica 2: 188–201.
- Nopcsa F (1934) The Influence of Geological and Climatological Factors on the Distribution of Non-Marine Fossil Reptiles and Stegocephalia. Quarterly Journal of the Geological Society 90: 76–140. https://doi.org/10.1144/GSL.JGS.1934.090.01-04.05
- Norman DB (1984) A systematic reappraisal of the reptile order Ornithischia. In: Reif W-E, Westphal F (Eds) Third Symposium on Mesozoic Terrestrial Ecosystems, Short Papers. Attempto Verlag, Tübingen, 157–162.
- Norman DB (1985) On the cranial morphology and evolution of ornithopod dinosaurs. In: Hearn JP, Hodges JK, Zoological Society of London (Eds) Advances in animal conservation: the proceedings of a symposium held at the Zoological Society of London on 31st May and 1st June 1984. Clarendon Press, Oxford University Press, Oxford [Oxfordshire] : New York, 521–547.
- Norman DB (1990) A review of Vectisaurus, with comments on the family Iguanodontidae. In: Carpenter K, Currie PJ (Eds) Dinosaur systematics: approaches and perspectives. Cambridge University Press, Cambridge, 147–161. https://doi.org/10.1017/CBO9780511608377.014
- Norman DB, Weishampel DB (1990) Iguanodontidae and related ornithopods. In: Weishampel DB, Dodson P, Osmólska H (Eds) The Dinosauria. University of California Press, Berkeley, 510–533.
- Norman DB (2004) Basal Iguanodontia. In: Weishampel DB, Dodson P, Osmólska H (Eds) The Dinosauria, 2nd ed. University of California Press, Berkeley, 413–437. https://doi.org/10.1525/california/9780520242098.003.0022
- Ortega F, Bardet N, Barroso-Barcenilla F, Callapez PM, Cambra-Moo O, Daviero-Gómez V, Díez Díaz V, Domingo L, Elvira A, Escaso F, García-Oliva M, Gómez B, Houssaye A, Knoll F, Marcos-Fernández F, Martín M, Mocho P, Narváez I, Pérez-García A, Peyrot D, Segura M, Serrano H, Torices A, Vidal D, Sanz JL (2015) The biota of the Upper Cretaceous site of Lo Hueco (Cuenca, Spain). Journal of Iberian Geology 41: 83–99. https://doi.org/10.5209/rev_JIGE.2015. v41.n1.48657
- Ortega F, Escaso F, Gasulla JM, Dantas P, Sanz JL (2006) Dinosaurios de la Península Ibérica. Estudios Geológicos 62: 219–240. https://doi.org/10.3989/egeol.0662122
- Ősi A (2004) The first dinosaur remains from the Upper Cretaceous of Hungary (Csehbánya Formation, Bakony Mts). Geobios 37: 749– 753. https://doi.org/10.1016/j.geobios.2003.06.005
- Ösi A, Barrett PM, Evans AR, Nagy AL, Szenti I, Kukovecz Á, Magyar J, Segesdi M, Gere K, Jó V (2022) Multi-proxy dentition analyses reveal niche partitioning between sympatric herbivorous dinosaurs. Scientific Reports 12: 20813. https://doi.org/10.1038/s41598-022-24816-z
- Ősi A, Prondvai E, Butler RJ, Weishampel DB (2012) Phylogeny, histology and inferred body size evolution in a new rhabdodontid dinosaur from the Late Cretaceous of Hungary. PLoS One 7: e44318. https://doi.org/10.1371/journal.pone.0044318
- Párraga J, Prieto-Márquez A (2019) Pareisactus evrostos, a new basal iguanodontian (Dinosauria: Ornithopoda) from the Upper Cretaceous of southwestern Europe. Zootaxa 4555: 247–258. https://doi. org/10.11646/zootaxa.4555.2.5

- Pereda-Suberbiola X, Corral JC, Astibia H, Badiola A, Bardet N, Berreteaga A, Buffetaut E, Buscalioni A, Cappetta H, Cavin L, Díez Díaz V, Gheerbrant E, Murelaga X, Ortega F, Pérez-García A, Poyato-Ariza F, Rage J-C, Sanz J, Torices A (2015) Late cretaceous continental and marine vertebrate assemblages from the Laño quarry (Basque-Cantabrian Region, Iberian Peninsula): an update. Journal of Iberian Geology 41: 101–124. https://doi.org/10.5209/rev_JIGE.2015.v41.n1.48658
- Pereda-Suberbiola X, Sanz JL (1999) The ornithopod dinosaur *Rhabdodon* from the upper Cretaceous of Laño (Iberian Peninsula). Estudios del Museo de Ciencias Naturales de Alava 14: 257–272.
- Pincemaille-Quillevere M (2002) Description d'un squelette partiel de *Rhabdodon priscus* (Euornithopoda) du Crétacé supérieur de Vitrolles (Bouches du Rhône, France). Oryctos 4: 39–70.
- Pincemaille-Quillevere M, Buffetaut E, Quillevere F (2006) Osteological description of the braincase of *Rhabdodon* (Dinosauria, Euornithopoda) and phylogenetic implications. Bulletin de la Société Géologique de France 177: 97–104. https://doi.org/10.2113/gssgfbull.177.2.97
- Poole K (2022) Phylogeny of iguanodontian dinosaurs and the evolution of quadrupedality. Palaeontol Electron 25: 1–65. https://doi. org/10.26879/702
- Popa ME, Kvaček J, Vasile Ş, Csiki-Sava Z (2014) Maastrichtian monocotyledons of the Rusca Montană and Haţeg basins, South Carpathians, Romania. Review of Palaeobotany and Palynology 210: 89– 101. https://doi.org/10.1016/j.revpalbo.2014.08.004
- Prondvai E (2014) Comparative bone histology of rhabdodontid dinosaurs. Palaeovertebrata 38: e1. https://doi.org/10.18563/pv.38.2.e1
- Rabi M, Vremir M, Tong H (2013) Preliminary overview of Late Cretaceous turtle diversity in eastern central Europe (Austria, Hungary, and Romania). In: Brinkman D, Holroyd P, Gardner J (Eds) Morphology and Evolution of Turtles. Vertebrate Paleobiology and Paleoanthropology. Springer, Dordrecht, 307–336. https://doi. org/10.1007/978-94-007-4309-0 19
- Romer AS (1933) Vertebrate paleontology. University of Chicago Press, Chicago. https://doi.org/10.2307/1437149
- Romer AS (1956) Osteology of the reptiles. University of Chicago Press, Chicago.
- Romer AS (1945) Vertebrate paleontology. 2nd Edn. University of Chicago Press, Chicago.
- Rybczynski N, Bloskie A, Tirabasso A, Bloskie P, Cuthbertson R, Holliday CM (2008) A three-dimensional animation model of *Edmontosaurus* (Hadrosauridae) for testing chewing hypotheses. Palaeontologia Electronica 11: 1–14.
- Sachs S, Hornung JJ (2006) Juvenile ornithopod (Dinosauria: Rhabdodontidae) remains from the Upper Cretaceous (Lower Campanian, Gosau Group) of Muthmannsdorf (Lower Austria). Geobios 39: 415–425. https://doi.org/10.1016/j.geobios.2005.01.003
- Seeley HG (1881) The reptile fauna of the Gosau Formation preserved in the Geological Museum of the University of Vienna: with a note on the geological horizon of the fossils at Neue Welt, west of Wiener Neustadt, by Edw. Suess, Ph.D., F.M.G.S., &c., Professor of Geology in the University of Vienna, &c. Quarterly Journal of the Geological Society 37: 620–706. https://doi.org/10.1144/GSL.JGS.1881.037.01-04.49
- Sereno PC (1986) Phylogeny of the bird-hipped dinosaurs. National Geographic Research 2: 234–256.
- Sereno PC (1984) The phylogeny of the Ornithischia: a reappraisal. In: Reif W-E, Westphal F (Eds) Third Symposium on Mesozoic Terrestrial Ecosystems, Short Papers. Attempto Verlag, Tübingen, 219–226.

- Sereno PC (2005) Stem Archosauria—TaxonSearch. http://taxonsearch. uchicago.edu/ [Accessed 7 August 2023]
- Steel R (1969) Handbuch der Paläoherpetologie Encyclopedia of Paleoherpetology. Part 15: Ornithischia. Gustav Fischer Verlag, Stuttgart.
- Stein K, Csiki Z, Rogers KC, Weishampel DB, Redelstorff R, Carballido JL, Sander PM (2010) Small body size and extreme cortical bone remodeling indicate phyletic dwarfism in Magyarosaurus dacus (Sauropoda: Titanosauria). PNAS 107: 9258–9263. https://doi. org/10.1073/pnas.1000781107
- Summesberger H, Machalski M, Wagreich M (2007) First record of the late Campanian heteromorph ammonite *Nostoceras hyatti* from the Alpine Cretaceous (Grünbach, Gosau Group, Lower Austria). Acta Geologica Polonica 57: 443–451.
- Taquet P (2001) Philippe Matheron et Paul Gervais: deux pionniers de la découverte et de l'étude des os et des œufs de dinosaures de Provence (France). Geodiversitas 23: 611–623.
- Therrien F (2006) Depositional environments and fluvial system changes in the dinosaur-bearing Sânpetru Formation (Late Cretaceous, Romania): post-orogenic sedimentation in an active extensional basin. Sedimentary Geology 192: 183–205. https://doi.org/10.1016/j.sedgeo.2006.04.002
- Therrien F, Zelenitsky DK, Weishampel DB (2009) Palaeoenvironmental reconstruction of the Late Cretaceous Sânpetru Formation (Haţeg Basin, Romania) using paleosols and implications for the "disappearance" of dinosaurs. Palaeogeography, Palaeoclimatology, Palaeoecology 272: 37–52. https://doi.org/10.1016/j.palaeo.2008.10.023
- Valentin X, Godefroit P, Tabuce R, Vianey-Liaud M, Wu W, Garcia G (2012) First Late Maastrichtian (Latest Cretaceous) Vertebrate Assemblages from Provence (Vitrolles-la-Plaine, Southern France). In: Godefroit P (Ed.) Bernissart dinosaurs and early Cretaceous terrestrial ecosystems. Indiana University Press, Bloomington, 583–597.
- Verdú FJ, Royo-Torres R, Cobos A, Alcalá L (2020) Systematics and paleobiology of a new articulated axial specimen referred to *Iguanodon* cf. galvensis (Ornithopoda, Iguanodontoidea). Journal of Vertebrate Paleontology 40: e1878202. https://doi.org/10.1080/027246 34.2021.1878202
- Verdú FJ, Royo-Torres R, Cobos A, Alcalá L (2018) New systematic and phylogenetic data about the early Barremian *Iguanodon galvensis* (Ornithopoda: Iguanodontoidea) from Spain. Historical Biology 30: 437–474. https://doi.org/10.1080/08912963.2017.1287179
- Vila B, Sellés AG, Brusatte SL (2016) Diversity and faunal changes in the latest Cretaceous dinosaur communities of southwestern Europe. Cretaceous Research 57: 552–564. https://doi.org/10.1016/j. cretres.2015.07.003
- Virág A, Ősi A (2017) Morphometry, Microstructure, and Wear Pattern of Neornithischian Dinosaur Teeth From the Upper Cretaceous Iharkút Locality (Hungary). The Anatomical Record 300: 1439– 1463. https://doi.org/10.1002/ar.23592
- Vremir M (2010) New faunal elements from the Late Cretaceous (Maastrichtian) continental deposits of Sebeş area (Transylvania). Acta Musei Sabesiensis 2: 635–684.

- Vremir M, Bălc R, Csiki-Sava Z, Brusatte SL, Dyke G, Naish D, Norell MA (2014) Petrești-Arini – An important but ephemeral Upper Cretaceous continental vertebrate site in the southwestern Transylvanian Basin, Romania. Cretaceous Research 49: 13–38. https://doi. org/10.1016/j.cretres.2014.02.002
- Vremir M, Csiki-Sava Z, Brusatte SL, Totoianu R, Norell M (2017) A rhabdodontid dinosaur skeleton from the uppermost Campanian/ lowermost Maastrichtian of Sebes (Transylvanian Basin). In: 15th Annual Meeting of the European Association of Vertebrate Palaeontologists Munich, Germany, 1st to 3rd August 2017, Information and Abstracts. Zitteliana 91: 94–95.
- Vremir M, Dyke GJ, Totoianu R (2015) Repertoire of the Late Cretaceous vertebrate localities from Sebeş area, Alba County (Romania). Terra Sebus, Acta Musei Sabesiensis 7: 695–724.
- Weishampel DB (1984) Evolution of jaw mechanisms in ornithopod dinosaurs. Advances in Anatomy Embryology and Cell Biology 87: 1–109. https://doi.org/10.1007/978-3-642-69533-9 1
- Weishampel DB, Barrett PM, Coria RA, Le Loeuff J, Xing X, Xijin Z, Sahni A, Gomani EMP, Noto CR (2004) Dinosaur distribution. In: Weishampel DB, Dodson P, Osmólska H (Eds) The Dinosauria, 2nd ed. University of California Press, Berkeley, 517–606. https://doi. org/10.1525/california/9780520242098.003.0027
- Weishampel DB, Grigorescu D, Norman DB (1991) The dinosaurs of Transylvania. National Geographic Research & Exploration 7: 196–215.
- Weishampel DB, Jianu C, Csiki Z, Norman DB (2003) Osteology and phylogeny of *Zalmoxes* (n. g.), an unusual euornithopod dinosaur from the latest Cretaceous of Romania. Journal of Systematic Palaeontology 1: 65–123. https://doi.org/10.1017/ S1477201903001032
- Weishampel DB, Jianu C-M, Csiki Z, Norman DB (1998) *Rhabdodon*, an unusual euornithopod dinosaur from the Late Cretaceous of western Romania. Journal of Vertebrate Paleontology 18: 85A.
- Weishampel DB, Reif W-E (1984) The Work of Franz Baron Nopcsa (1877–1933): Dinosaurs, Evolution and Theoretical Tectonics. Jahrbuch der Geologisches Bundesanstalt 127: 187–203.
- Weishampel DB, Weishampel JB (1983) Annotated localities of ornithopod dinosaurs: implications to Mesozoic paleobiogeography. The Mosasaur 1: 43–87. https://doi.org/10.1007/978-3-642-69533-9_11
- Williams VS, Barrett PM, Purnell MA (2009) Quantitative analysis of dental microwear in hadrosaurid dinosaurs, and the implications for hypotheses of jaw mechanics and feeding. PNAS 106: 11194– 11199. https://doi.org/10.1073/pnas.0812631106
- Yang Y, Wu W, Dieudonné P-E, Godefroit P (2020) A new basal ornithopod dinosaur from the Lower Cretaceous of China. PeerJ 8: e9832. https://doi.org/10.7717/peerj.9832
- Zanno LE, Gates TA, Avrahami HM, Tucker RT, Makovicky PJ (2023) An early-diverging iguanodontian (Dinosauria: Rhabdodontomorpha) from the Late Cretaceous of North America. PLoS ONE 18: e0286042. https://doi.org/10.1371/journal.pone.0286042